BLACKROCK LARGE CAP FOCUS VALUE FUND, INC.

(the "Fund")

Supplement dated March 14, 2024 to the Summary Prospectuses and the Prospectuses of the Fund, each dated October 27, 2023, as supplemented to date

Effective immediately, the following changes are made to the Fund's Summary Prospectuses and Prospectuses, as applicable:

The section of the Summary Prospectuses entitled "Key Facts About BlackRock Large Cap Focus Value Fund, Inc. — Portfolio Managers" and the section of the Prospectuses entitled "Fund Overview — Key Facts About BlackRock Large Cap Focus Value Fund, Inc. — Portfolio Managers" are deleted in their entirety and replaced with the following:

Name	Portfolio Manager of the Fund Since	Title
Tony DeSpirito	2019	Managing Director of BlackRock, Inc.
David Zhao	2019	Managing Director of BlackRock, Inc.

The section of the Prospectuses entitled "Details About the Fund — How the Fund Invests — About the Portfolio Management Team of the Fund" is deleted in its entirety and replaced with the following:

ABOUT THE PORTFOLIO MANAGEMENT TEAM OF THE FUND

The Fund is managed by a team of financial professionals. Tony DeSpirito and David Zhao are the portfolio managers and are jointly and primarily responsible for the day-to-day management of the Fund. Please see "Management of the Fund — Portfolio Manager Information" for additional information about the portfolio management team.

The section of the Prospectuses entitled "Management of the Fund — Portfolio Manager Information" is deleted in its entirety and replaced with the following:

Information regarding the portfolio managers of the Fund is set forth below. Further information regarding the portfolio managers, including other accounts managed, compensation, ownership of Fund shares, and possible conflicts of interest, is available in the Fund's SAI.

Portfolio Manager	Primary Role	Since	Title and Recent Biography
Tony DeSpirito	Jointly and primarily responsible for the day-to-day management of the Fund's portfolio, including setting the Fund's overall investment strategy and overseeing the management of the Fund.	2019	Managing Director of BlackRock, Inc. since 2014.
David Zhao	Jointly and primarily responsible for the day-to-day management of the Fund's portfolio, including setting the Fund's overall investment strategy and overseeing the management of the Fund.	2019	Managing Director of BlackRock, Inc. since 2016.

Shareholders should retain this Supplement for future reference.

PR2-LCFV-0324SUP

BlackRock

Summary Prospectus

BlackRock Large Cap Focus Value Fund, Inc. | Investor, Institutional and Class R Shares

Investor A: MDBAX • Investor C: MCBAX • Institutional: MABAX • Class R: MRBVX

Before you invest, you may want to review the Fund's prospectus, which contains more information about the Fund and its risks. You can find the Fund's prospectus (including amendments and supplements), reports to shareholders and other information about the Fund, including the Fund's statement of additional information, online at http://www.blackrock.com/prospectus. You can also get this information at no cost by calling (800) 441-7762 or by sending an e-mail request to **prospectus.request@blackrock.com**, or from your financial professional. The Fund's prospectus and statement of additional information, both dated October 27, 2023, as amended and supplemented from time to time, are incorporated by reference into (legally made a part of) this Summary Prospectus.

This Summary Prospectus contains information you should know before investing, including information about risks. Please read it before you invest and keep it for future reference.

The Securities and Exchange Commission has not approved or disapproved these securities or passed upon the adequacy of this Summary Prospectus. Any representation to the contrary is a criminal offense.

Not FDIC Insured • May Lose Value • No Bank Guarantee

Summary Prospectus

Key Facts About BlackRock Large Cap Focus Value Fund, Inc.

Investment Objective

The investment objective of BlackRock Large Cap Focus Value Fund, Inc. (the "Fund") is to seek capital appreciation and, secondarily, income by investing in securities, primarily equity securities, that management of the Fund believes are undervalued and therefore represent basic investment value.

Fees and Expenses of the Fund

This table describes the fees and expenses that you may pay if you buy, hold and sell shares of the Fund. You may pay other fees, such as brokerage commissions and other fees to your financial professional or your selected securities dealer, broker, investment adviser, service provider or industry professional (including BlackRock Advisors, LLC ("BlackRock") and its affiliates) (each, a "Financial Intermediary"), which are not reflected in the table and example below. You may qualify for sales charge discounts if you and your family invest, or agree to invest in the future, at least \$25,000 in the fund complex advised by BlackRock or its affiliates. More information about these and other discounts is available from your Financial Intermediary and in the "Details About the Share Classes" and the "Intermediary-Defined Sales Charge Waiver Policies" sections on pages 24 and A-1, respectively, of the Fund's prospectus and in the "Purchase of Shares" section on page II-91 of Part II of the Fund's Statement of Additional Information.

Shareholder Fees (fees paid directly from your investment)	Investor A Shares	Investor C Shares	Institutional Shares	Class R Shares
Maximum Sales Charge (Load) Imposed on Purchases (as a percentage of offering price)	5.25%	None	None	None
Maximum Deferred Sales Charge (Load) (as a percentage of offering price or redemption proceeds, whichever is lower)	None ¹	1.00%²	None	None

Annual Fund Operating Expenses (expenses that you pay each year as a percentage of the value of your investment)	Investor A Shares	Investor C Shares	Institutional Shares	Class R Shares
Management Fee ³	0.42%	0.42%	0.42%	0.42%
Distribution and/or Service (12b-1) Fees	0.25%	1.00%	None	0.50%
Other Expenses	0.16%	0.19%	0.14%	0.27%
Acquired Fund Fees and Expenses ⁴	0.01%	0.01%	0.01%	0.01%
Total Annual Fund Operating Expenses⁴	0.84%	1.62%	0.57%	1.20%
Fee Waivers and/or Expense Reimbursements ^{3,5}	_	_	_	_
Total Annual Fund Operating Expenses After Fee Waivers and/or Expense Reimbursements ^{3,5}	0.84%	1.62%	0.57%	1.20%

A contingent deferred sales charge ("CDSC") of 1.00% is assessed on certain redemptions of Investor A Shares made within 18 months after purchase where no initial sales charge was paid at the time of purchase as part of an investment of \$1,000,000 or more.

² There is no CDSC on Investor C Shares after one year.

As described in the "Management of the Fund" section of the Fund's prospectus beginning on page 40, BlackRock has contractually agreed to waive the management fee with respect to any portion of the Fund's assets estimated to be attributable to investments in other equity and fixed-income mutual funds and exchange-traded funds ("ETFs") managed by BlackRock or its affiliates that have a contractual management fee, through June 30, 2025. In addition, BlackRock has contractually agreed to waive its management fees by the amount of investment advisory fees the Fund pays to BlackRock indirectly through its investment in money market funds managed by BlackRock or its affiliates, through June 30, 2025. The contractual agreements may be terminated upon 90 days' notice by a majority of the non-interested directors of the Fund or by a vote of a majority of the outstanding voting securities of the Fund.

⁴ The Total Annual Fund Operating Expenses do not correlate to the ratios of expenses to average net assets given in the Fund's most recent annual report, which do not include Acquired Fund Fees and Expenses.

As described in the "Management of the Fund" section of the Fund's prospectus beginning on page 40, BlackRock has contractually agreed to waive and/or reimburse fees or expenses in order to limit Total Annual Fund Operating Expenses After Fee Waivers and/or Expense Reimbursements (excluding Dividend Expense, Interest Expense, Acquired Fund Fees and Expenses and certain other Fund expenses) to 1.22% (for Class R Shares) of average daily net assets through June 30, 2025. The contractual agreement may be terminated upon 90 days' notice by a majority of the non-interested directors of the Fund or by a vote of a majority of the outstanding voting securities of the Fund.

Example:

This Example is intended to help you compare the cost of investing in the Fund with the cost of investing in other mutual funds. The Example assumes that you invest \$10,000 in the Fund for the time periods indicated and then redeem all of your shares at the end of those periods. The Example also assumes that your investment has a 5% return each year and that the Fund's operating expenses remain the same. Although your actual costs may be higher or lower, based on these assumptions your costs would be:

	1 Year	3 Years	5 Years	10 Years
Investor A Shares	\$606	\$779	\$966	\$1,508
Investor C Shares	\$265	\$511	\$881	\$1,713
Institutional Shares	\$ 58	\$183	\$318	\$ 714
Class R Shares	\$122	\$381	\$660	\$1,455

You would pay the following expenses if you did not redeem your shares:

	1 Year	3 Years	5 Years	10 Years
Investor C Shares	\$165	\$511	\$881	\$1,713

Portfolio Turnover:

The Fund pays transaction costs, such as commissions, when it buys and sells securities (or "turns over" its portfolio). A higher portfolio turnover rate may indicate higher transaction costs and may result in higher taxes when shares are held in a taxable account. These costs, which are not reflected in annual fund operating expenses or in the Example, affect the Fund's performance. During the most recent fiscal year, the Fund's portfolio turnover rate was 80% of the average value of its portfolio.

Principal Investment Strategies of the Fund

Under normal circumstances, the Fund seeks to invest at least 80% of its net assets plus the amount of any borrowings for investment purposes in large cap equity securities and derivatives that have similar economic characteristics to such securities. For purposes of the Fund's 80% policy, large cap equity securities are equity securities that at the time of purchase have a market capitalization within the range of companies included in the Russell 1000° Value Index (the "Russell 1000 Value Index"). The Russell 1000 Value Index is a capitalization-weighted index from a broad range of industries chosen for market size, liquidity and industry group representation. Equity securities consist of common stock, preferred stock and convertible securities, other financial instruments that are components of, or have characteristics similar to, the securities included in the Russell 1000 Value Index, and American Depositary Receipts ("ADRs"), which are receipts typically issued by an American bank or trust company that evidence underlying securities issued by a foreign company.

The Fund invests primarily in equity securities that Fund management believes are undervalued, which means that their prices are less than Fund management believes they are worth. Fund management places particular emphasis on companies with below average price/earnings ratios that may pay above average dividends. The Fund invests primarily in common stock of U.S. companies, but the Fund may invest up to 25% of its total assets in the securities of foreign companies and ADRs. The Fund generally intends to invest in not less than 30 to not more than 50 companies.

Principal Risks of Investing in the Fund

Risk is inherent in all investing. The value of your investment in the Fund, as well as the amount of return you receive on your investment, may fluctuate significantly from day to day and over time. You may lose part or all of your investment in the Fund or your investment may not perform as well as other similar investments. The following is a summary description of the principal risks of investing in the Fund. The relative significance of each risk factor below may change over time and you should review each risk factor carefully.

- **Equity Securities Risk** Stock markets are volatile. The price of equity securities fluctuates based on changes in a company's financial condition and overall market and economic conditions.
- Focus Risk Under normal circumstances, the Fund focuses its investments in the securities of a limited number of issuers. This may subject the Fund to greater issuer-specific risk and potential losses than a fund that invests in the securities of a greater number of issuers.

- Investment Style Risk Under certain market conditions, value investments have performed better during periods of economic recovery. Therefore, this investment style may over time go in and out of favor. At times when the investment style used by the Fund is out of favor, the Fund may underperform other equity funds that use different investment styles.
- Convertible Securities Risk The market value of a convertible security performs like that of a regular debt security; that is, if market interest rates rise, the value of a convertible security usually falls. In addition, convertible securities are subject to the risk that the issuer will not be able to pay interest, principal or dividends when due, and their market value may change based on changes in the issuer's credit rating or the market's perception of the issuer's creditworthiness. Since it derives a portion of its value from the common stock into which it may be converted, a convertible security is also subject to the same types of market and issuer risks that apply to the underlying common stock, including the potential for increased volatility in the price of the convertible security.
- Depositary Receipts Risk Depositary receipts are generally subject to the same risks as the foreign securities that they evidence or into which they may be converted. In addition to investment risks associated with the underlying issuer, depositary receipts expose the Fund to additional risks associated with the non-uniform terms that apply to depositary receipt programs, credit exposure to the depository bank and to the sponsors and other parties with whom the depository bank establishes the programs, currency risk and the risk of an illiquid market for depositary receipts. The issuers of unsponsored depositary receipts are not obligated to disclose information that is, in the United States, considered material. Therefore, there may be less information available regarding these issuers and there may not be a correlation between such information and the market value of the depositary receipts. While depositary receipts provide an alternative to directly purchasing underlying foreign securities in their respective markets and currencies, they continue to be subject to many of the risks associated with investing directly in foreign securities, including political, economic, and currency risk.
- Foreign Securities Risk Foreign investments often involve special risks not present in U.S. investments that can increase the chances that the Fund will lose money. These risks include:
 - The Fund generally holds its foreign securities and cash in foreign banks and securities depositories, which may be recently organized or new to the foreign custody business and may be subject to only limited or no regulatory oversight.
 - Changes in foreign currency exchange rates can affect the value of the Fund's portfolio.
 - The economies of certain foreign markets may not compare favorably with the economy of the United States with respect to such issues as growth of gross national product, reinvestment of capital, resources and balance of payments position.
 - The governments of certain countries, or the U.S. Government with respect to certain countries, may prohibit or impose substantial restrictions through capital controls and/or sanctions on foreign investments in the capital markets or certain industries in those countries, which may prohibit or restrict the ability to own or transfer currency, securities, derivatives or other assets.
 - Many foreign governments do not supervise and regulate stock exchanges, brokers and the sale of securities to the same extent as does the United States and may not have laws to protect investors that are comparable to U.S. securities laws.
 - Settlement and clearance procedures in certain foreign markets may result in delays in payment for or delivery of securities not typically associated with settlement and clearance of U.S. investments.
 - The Fund's claims to recover foreign withholding taxes may not be successful, and if the likelihood of recovery of foreign withholding taxes materially decreases, due to, for example, a change in tax regulation or approach in the foreign country, accruals in the Fund's net asset value for such refunds may be written down partially or in full, which will adversely affect the Fund's net asset value.
 - The European financial markets have recently experienced volatility and adverse trends due to concerns about economic downturns in, or rising government debt levels of, several European countries as well as acts of war in the region. These events may spread to other countries in Europe and may affect the value and liquidity of certain of the Fund's investments.
- Market Risk and Selection Risk Market risk is the risk that one or more markets in which the Fund invests will go down in value, including the possibility that the markets will go down sharply and unpredictably. The value of a security or other asset may decline due to changes in general market conditions, economic trends or events that are not specifically related to the issuer of the security or other asset, or factors that affect a particular issuer or issuers, exchange, country, group of countries, region, market, industry, group of industries, sector or asset class. Local, regional or global events such as war, acts of terrorism, the spread of infectious illness or other public health issues like pandemics or epidemics, recessions, or other events could have a significant impact on the Fund and its

investments. Selection risk is the risk that the securities selected by Fund management will underperform the markets, the relevant indices or the securities selected by other funds with similar investment objectives and investment strategies. This means you may lose money.

An outbreak of an infectious coronavirus (COVID-19) that was first detected in December 2019 developed into a global pandemic that has resulted in numerous disruptions in the market and has had significant economic impact leaving general concern and uncertainty. Although vaccines have been developed and approved for use by various governments, the duration of the pandemic and its effects cannot be predicted with certainty. The impact of this coronavirus, and other epidemics and pandemics that may arise in the future, could affect the economies of many nations, individual companies and the market in general ways that cannot necessarily be foreseen at the present time.

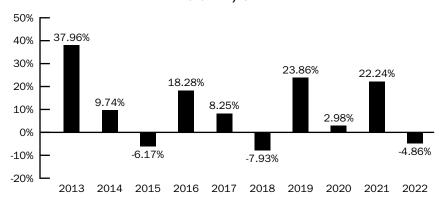
- Preferred Securities Risk Preferred securities may pay fixed or adjustable rates of return. Preferred securities are subject to issuer-specific and market risks applicable generally to equity securities. In addition, a company's preferred securities generally pay dividends only after the company makes required payments to holders of its bonds and other debt. For this reason, the value of preferred securities will usually react more strongly than bonds and other debt to actual or perceived changes in the company's financial condition or prospects. Preferred securities of smaller companies may be more vulnerable to adverse developments than preferred securities of larger companies.
- **Risk of Investing in the United States** Certain changes in the U.S. economy, such as when the U.S. economy weakens or when its financial markets decline, may have an adverse effect on the securities to which the Fund has exposure.

Performance Information

Effective September 1, 2021, the Fund changed its name and investment strategies. Performance for the periods prior to September 1, 2021 shown below is based on the investment strategies utilized by the Fund when it followed different investment strategies under the name "BlackRock Basic Value Fund, Inc."

The information shows you how the Fund's performance has varied year by year and provides some indication of the risks of investing in the Fund. The table compares the Fund's performance to that of the Russell 1000® Value Index, which is relevant to the Fund because it has characteristics similar to the Fund's investment strategies. To the extent that dividends and distributions have been paid by the Fund, the performance information for the Fund in the chart and table assumes reinvestment of the dividends and distributions. As with all such investments, past performance (before and after taxes) is not an indication of future results. Sales charges are not reflected in the bar chart. If they were, returns would be less than those shown. However, the table includes all applicable fees and sales charges. If the Fund's investment manager and its affiliates had not waived or reimbursed certain Fund expenses during these periods, the Fund's returns would have been lower. Updated information on the Fund's performance, including its current net asset value, can be obtained by visiting http://www.blackrock.com or can be obtained by phone at 800-882-0052.

Investor A Shares ANNUAL TOTAL RETURNS BlackRock Large Cap Focus Value Fund, Inc. As of 12/31



During the ten-year period shown in the bar chart, the highest return for a quarter was 21.17% (quarter ended December 31, 2020) and the lowest return for a quarter was -28.20% (quarter ended March 31, 2020). The year-to-date return as of September 30, 2023 was 4.47%.

For the periods ended 12/31/22 Average Annual Total Returns	1 Year	5 Years	10 Years
BlackRock Large Cap Focus Value Fund — Investor A Shares			
Return Before Taxes	(9.85)%	5.29%	8.94%
Return After Taxes on Distributions	(12.01)%	1.40%	5.47%
Return After Taxes on Distributions and Sale of Fund Shares	(4.18)%	3.49%	6.45%
BlackRock Large Cap Focus Value Fund — Investor C Shares			
Return Before Taxes	(6.40)%	5.57%	8.83%
BlackRock Large Cap Focus Value Fund — Institutional Shares			
Return Before Taxes	(4.61)%	6.73%	9.83%
BlackRock Large Cap Focus Value Fund — Class R Shares			
Return Before Taxes	(5.22)%	6.07%	9.16%
Russell 1000® Value Index			
(Reflects no deduction for fees, expenses or taxes)	(7.54)%	6.67%	10.29%

After-tax returns are calculated using the historical highest individual federal marginal income tax rates and do not reflect the impact of state and local taxes. Actual after-tax returns depend on the investor's tax situation and may differ from those shown, and the after-tax returns shown are not relevant to investors who hold their shares through tax-deferred arrangements, such as 401(k) plans or individual retirement accounts. After-tax returns are shown for Investor A Shares only, and the after-tax returns for Investor C, Institutional and Class R Shares will vary.

Investment Manager

The Fund's investment manager is BlackRock Advisors, LLC (previously defined as "BlackRock").

Portfolio Managers

	Portfolio Manager	
Name	of the Fund Since	Title
Joseph Wolfe, CFA	2017	Managing Director of BlackRock, Inc.
Tony DeSpirito	2019	Managing Director of BlackRock, Inc.
David Zhao	2019	Managing Director of BlackRock, Inc.

Purchase and Sale of Fund Shares

You may purchase or redeem shares of the Fund each day the New York Stock Exchange is open. To purchase or sell shares you should contact your Financial Intermediary, or, if you hold your shares through the Fund, you should contact the Fund by phone at (800) 441-7762, by mail (c/o BlackRock Funds, P.O. Box 534429, Pittsburgh, Pennsylvania 15253-4429), or by the Internet at www.blackrock.com. The Fund's initial and subsequent investment minimums generally are as follows, although the Fund may reduce or waive the minimums in some cases:

	Investor A and Investor C Shares	Institutional Shares	Class R Shares
Minimum Initial Investment	\$1,000 for all accounts except: •\$50, if establishing an Automatic Investment Plan. •There is no investment minimum for employer-sponsored retirement plans (not including SEP IRAs, SIMPLE IRAs or SARSEPs). •There is no investment minimum for certain feebased programs.	There is no minimum initial investment for:	\$100 for all accounts.
Minimum Additional Investment	\$50 for all accounts (with the exception of certain employer-sponsored retirement plans which may have a lower minimum).	No subsequent minimum.	No subsequent minimum.


Tax Information


The Fund's dividends and distributions may be subject to U.S. federal income taxes and may be taxed as ordinary income or capital gains, unless you are a tax-exempt investor or are investing through a qualified tax-exempt plan described in section 401(a) of the Internal Revenue Code of 1986, as amended, in which case you may be subject to U.S. federal income tax when distributions are received from such tax-deferred arrangements.


Payments to Broker/Dealers and Other Financial Intermediaries

If you purchase shares of the Fund through a Financial Intermediary, the Fund and BlackRock Investments, LLC, the Fund's distributor or its affiliates may pay the Financial Intermediary for the sale of Fund shares and related services. These payments may create a conflict of interest by influencing the Financial Intermediary to recommend the Fund over another investment.

Ask your individual financial professional or visit your Financial Intermediary's website for more information.







INVESTMENT COMPANY ACT FILE # 811-02739 SPRO-LCFV-1023



