BlackRock

Summary Prospectus

BlackRock Funds[™] | Investor, Institutional and Class R Shares

BlackRock Advantage International Fund
 Investor A: BROAX • Investor C: BROCX • Institutional: BROIX • Class R: BGORX

Before you invest, you may want to review the Fund's prospectus, which contains more information about the Fund and its risks. You can find the Fund's prospectus (including amendments and supplements), reports to shareholders and other information about the Fund, including the Fund's statement of additional information, online at http://www.blackrock.com/prospectus. You can also get this information at no cost by calling (800) 441-7762 or by sending an e-mail request to **prospectus.request@blackrock.com**, or from your financial professional. The Fund's prospectus and statement of additional information, both dated September 28, 2023, as amended and supplemented from time to time, are incorporated by reference into (legally made a part of) this Summary Prospectus.

This Summary Prospectus contains information you should know before investing, including information about risks. Please read it before you invest and keep it for future reference.

The Securities and Exchange Commission has not approved or disapproved these securities or passed upon the adequacy of this Summary Prospectus. Any representation to the contrary is a criminal offense.

Not FDIC Insured • May Lose Value • No Bank Guarantee

Summary Prospectus

Key Facts About BlackRock Advantage International Fund

Investment Objective

The investment objective of BlackRock Advantage International Fund (the "Fund"), a series of BlackRock Funds[™] (the "Trust"), is to provide long-term capital appreciation.

Fees and Expenses of the Fund

This table describes the fees and expenses that you may pay if you buy, hold and sell shares of the Fund. You may pay other fees, such as brokerage commissions and other fees to your financial professional or your selected securities dealer, broker, investment adviser, service provider or industry professional (including BlackRock Advisors, LLC ("BlackRock") and its affiliates) (each, a "Financial Intermediary"), which are not reflected in the table and example below. You may qualify for sales charge discounts if you and your family invest, or agree to invest in the future, at least \$25,000 in the fund complex advised by BlackRock or its affiliates. More information about these and other discounts is available from your Financial Intermediary and in the "Details About the Share Classes" and the "Intermediary-Defined Sales Charge Waiver Policies" sections on pages 27 and A-1, respectively, of the Fund's prospectus and in the "Purchase of Shares" section on page II-91 of Part II of the Fund's Statement of Additional Information.

Shareholder Fees (fees paid directly from your investment)	Investor A Shares	Investor C Shares	Institutional Shares	Class R Shares
Maximum Sales Charge (Load) Imposed on Purchases (as a percentage of offering price)	5.25%	None	None	None
Maximum Deferred Sales Charge (Load) (as a percentage of offering price or redemption proceeds, whichever is lower)	None ¹	1.00%²	None	None
Annual Fund Operating Expenses (expenses that you pay each year as a percentage of the value of your investment)	Investor A Shares	Investor C Shares	Institutional Shares	Class R Shares
Management Fee ³	0.45%	0.45%	0.45%	0.45%
Distribution and/or Service (12b-1) Fees	0.25%	1.00%	None	0.50%
Other Expenses	0.30%	0.33%	0.23%	0.38%
Total Annual Fund Operating Expenses	1.00%	1.78%	0.68%	1.33%
Fee Waivers and/or Expense Reimbursements ^{3,4}	(0.25)%	(0.28)%	(0.18)%	(0.33)%
Total Annual Fund Operating Expenses After Fee Waivers and/or Expense Reimbursements ^{3,4}	0.75%	1.50%	0.50%	1.00%

A contingent deferred sales charge ("CDSC") of 1.00% is assessed on certain redemptions of Investor A Shares made within 18 months after purchase where no initial sales charge was paid at time of purchase as part of an investment of \$1,000,000 or more.

Example:

This Example is intended to help you compare the cost of investing in the Fund with the cost of investing in other mutual funds. The Example assumes that you invest \$10,000 in the Fund for the time periods indicated and then redeem all of your shares at the end of those periods. The Example also assumes that your investment has a 5%

² There is no CDSC on Investor C Shares after one year.

As described in the "Management of the Fund" section of the Fund's prospectus beginning on page 43, BlackRock has contractually agreed to waive the management fee with respect to any portion of the Fund's assets estimated to be attributable to investments in other equity and fixed-income mutual funds and exchange-traded funds ("ETFs") managed by BlackRock or its affiliates that have a contractual management fee, through June 30, 2025. In addition, BlackRock has contractually agreed to waive its management fees by the amount of investment advisory fees the Fund pays to BlackRock indirectly through its investment in money market funds managed by BlackRock or its affiliates, through June 30, 2025. The contractual agreements may be terminated upon 90 days' notice by a majority of the non-interested trustees of the Trust or by a vote of a majority of the outstanding voting securities of the Fund.

⁴ As described in the "Management of the Fund" section of the Fund's prospectus beginning on page 43, BlackRock has contractually agreed to waive and/or reimburse fees or expenses in order to limit Total Annual Fund Operating Expenses After Fee Waivers and/or Expense Reimbursements (excluding Dividend Expense, Interest Expense, Acquired Fund Fees and Expenses and certain other Fund expenses) as a percentage of average daily net assets to 0.75% (for Investor A Shares), 1.50% (for Investor C Shares), 0.50% (for Institutional Shares) and 1.00% (for Class R Shares) through June 30, 2025. The contractual agreement may be terminated upon 90 days' notice by a majority of the non-interested trustees of the Trust or by a vote of a majority of the outstanding voting securities of the Fund.

return each year and that the Fund's operating expenses remain the same. Although your actual costs may be higher or lower, based on these assumptions your costs would be:

	1 Year	3 Years	5 Years	10 Years
Investor A Shares	\$598	\$803	\$1,025	\$1,664
Investor C Shares	\$253	\$533	\$ 938	\$1,865
Institutional Shares	\$ 51	\$199	\$ 361	\$ 830
Class R Shares	\$102	\$389	\$ 697	\$1,573

You would pay the following expenses if you did not redeem your shares:

	1 Year	3 Years	5 Years	10 Years
Investor C Shares	\$153	\$533	\$938	\$1,865

Portfolio Turnover:

The Fund pays transaction costs, such as commissions, when it buys and sells securities (or "turns over" its portfolio). A higher portfolio turnover rate may indicate higher transaction costs and may result in higher taxes when shares are held in a taxable account. These costs, which are not reflected in annual fund operating expenses or in the Example, affect the Fund's performance. During the most recent fiscal year, the Fund's portfolio turnover rate was 128% of the average value of its portfolio.

Principal Investment Strategies of the Fund

Under normal circumstances, the Fund seeks to invest at least 80% of its net assets plus the amount of any borrowings for investment purposes in non-U.S. equity securities and equity-like instruments of companies that are components of, or have characteristics similar to, the companies included in the MSCI EAFE® Index (the "MSCI EAFE Index") and derivatives that are tied economically to securities of the MSCI EAFE Index. The MSCI EAFE Index is a capitalization-weighted index from a broad range of industries chosen for market size, liquidity and industry group representation. Equity securities include common stock, preferred stock and convertible securities. The Fund primarily seeks to buy common stock and may also invest in preferred stock and convertible securities.

From time to time, the Fund may invest in shares of companies through "new issues" or initial public offerings ("IPOs"). The Fund will invest in securities of non-U.S. issuers that can be U.S. dollar based or non-U.S. dollar based on a hedged or unhedged basis. The Fund may enter into currency transactions on a hedged or unhedged basis in order to seek total return.

The Fund may use derivatives, including options, futures, swaps (including, but not limited to, total return swaps, some of which may be referred to as contracts for difference) and forward contracts, both to seek to increase the return of the Fund and to hedge (or protect) the value of its assets against adverse movements in currency exchange rates, interest rates and movements in the securities markets. In order to manage cash flows into or out of the Fund effectively, the Fund may buy and sell financial futures contracts or options on such contracts. Derivatives are financial instruments whose value is derived from another security, a currency or an index, including but not limited to the MSCI EAFE Index. The use of options, futures, swaps (including, but not limited to, total return swaps, some of which may be referred to as contracts for difference) and forward contracts can be effective in protecting or enhancing the value of the Fund's assets.

The Fund seeks to pursue its investment objective by investing in securities in a disciplined manner, by using proprietary return forecast models that incorporate quantitative analysis. These forecast models are designed to identify aspects of mispricing across stocks which the Fund can seek to capture by over- and under-weighting particular equity securities while seeking to control incremental risk. BlackRock then constructs and rebalances the portfolio by integrating its investment insights with the model-based optimization process.

Principal Risks of Investing in the Fund

Risk is inherent in all investing. The value of your investment in the Fund, as well as the amount of return you receive on your investment, may fluctuate significantly from day to day and over time. You may lose part or all of your investment in the Fund or your investment may not perform as well as other similar investments. The following is a summary description of the principal risks of investing in the Fund. The relative significance of each risk factor below may change over time and you should review each risk factor carefully.

- **Equity Securities Risk** Stock markets are volatile. The price of equity securities fluctuates based on changes in a company's financial condition and overall market and economic conditions.
- Foreign Securities Risk Foreign investments often involve special risks not present in U.S. investments that can increase the chances that the Fund will lose money. These risks include:
 - The Fund generally holds its foreign securities and cash in foreign banks and securities depositories, which may be recently organized or new to the foreign custody business and may be subject to only limited or no regulatory oversight.
 - Changes in foreign currency exchange rates can affect the value of the Fund's portfolio.
 - The economies of certain foreign markets may not compare favorably with the economy of the United States with respect to such issues as growth of gross national product, reinvestment of capital, resources and balance of payments position.
 - The governments of certain countries, or the U.S. Government with respect to certain countries, may prohibit or impose substantial restrictions through capital controls and/or sanctions on foreign investments in the capital markets or certain industries in those countries, which may prohibit or restrict the ability to own or transfer currency, securities, derivatives or other assets.
 - Many foreign governments do not supervise and regulate stock exchanges, brokers and the sale of securities to the same extent as does the United States and may not have laws to protect investors that are comparable to U.S. securities laws.
 - Settlement and clearance procedures in certain foreign markets may result in delays in payment for or delivery of securities not typically associated with settlement and clearance of U.S. investments.
 - The Fund's claims to recover foreign withholding taxes may not be successful, and if the likelihood of recovery of foreign withholding taxes materially decreases, due to, for example, a change in tax regulation or approach in the foreign country, accruals in the Fund's net asset value for such refunds may be written down partially or in full, which will adversely affect the Fund's net asset value.
 - The European financial markets have recently experienced volatility and adverse trends due to concerns about economic downturns in, or rising government debt levels of, several European countries as well as acts of war in the region. These events may spread to other countries in Europe and may affect the value and liquidity of certain of the Fund's investments.
- **Model Risk** The Fund seeks to pursue its investment objective by using proprietary models that incorporate quantitative analysis. Investments selected using these models may perform differently than as forecasted due to the factors incorporated into the models and the weighting of each factor, changes from historical trends, and issues in the construction and implementation of the models (including, but not limited to, software issues and other technological issues). There is no guarantee that BlackRock's use of these models will result in effective investment decisions for the Fund.
 - The information and data used in the models may be supplied by third parties. Inaccurate or incomplete data may limit the effectiveness of the models. In addition, some of the data that BlackRock uses may be historical data, which may not accurately predict future market movement. There is a risk that the models will not be successful in selecting investments or in determining the weighting of investment positions that will enable the Fund to achieve its investment objective.
- Convertible Securities Risk The market value of a convertible security performs like that of a regular debt security; that is, if market interest rates rise, the value of a convertible security usually falls. In addition, convertible securities are subject to the risk that the issuer will not be able to pay interest, principal or dividends when due, and their market value may change based on changes in the issuer's credit rating or the market's perception of the issuer's creditworthiness. Since it derives a portion of its value from the common stock into which it may be converted, a convertible security is also subject to the same types of market and issuer risks that apply to the underlying common stock, including the potential for increased volatility in the price of the convertible security.
- **Derivatives Risk** The Fund's use of derivatives may increase its costs, reduce the Fund's returns and/or increase volatility. Derivatives involve significant risks, including:
 - Leverage Risk The Fund's use of derivatives can magnify the Fund's gains and losses. Relatively small market movements may result in large changes in the value of a derivatives position and can result in losses that greatly exceed the amount originally invested.
 - Market Risk Some derivatives are more sensitive to interest rate changes and market price fluctuations than other securities. The Fund could also suffer losses related to its derivatives positions as a result of unanticipated market movements, which losses are potentially unlimited. Finally, BlackRock may not be able to predict correctly

the direction of securities prices, interest rates and other economic factors, which could cause the Fund's derivatives positions to lose value.

Counterparty Risk — Derivatives are also subject to counterparty risk, which is the risk that the other party in the transaction will be unable or unwilling to fulfill its contractual obligation, and the related risks of having concentrated exposure to such a counterparty.

Illiquidity Risk — The possible lack of a liquid secondary market for derivatives and the resulting inability of the Fund to sell or otherwise close a derivatives position could expose the Fund to losses and could make derivatives more difficult for the Fund to value accurately.

Operational Risk — The use of derivatives includes the risk of potential operational issues, including documentation issues, settlement issues, systems failures, inadequate controls and human error.

Legal Risk — The risk of insufficient documentation, insufficient capacity or authority of counterparty, or legality or enforceability of a contract.

Volatility and Correlation Risk — Volatility is defined as the characteristic of a security, an index or a market to fluctuate significantly in price within a short time period. A risk of the Fund's use of derivatives is that the fluctuations in their values may not correlate with the overall securities markets.

Valuation Risk — Valuation for derivatives may not be readily available in the market. Valuation may be more difficult in times of market turmoil since many investors and market makers may be reluctant to purchase complex instruments or quote prices for them.

Hedging Risk — Hedges are sometimes subject to imperfect matching between the derivative and the underlying security, and there can be no assurance that the Fund's hedging transactions will be effective. The use of hedging may result in certain adverse tax consequences.

Tax Risk — Certain aspects of the tax treatment of derivative instruments, including swap agreements and commodity-linked derivative instruments, are currently unclear and may be affected by changes in legislation, regulations or other legally binding authority. Such treatment may be less favorable than that given to a direct investment in an underlying asset and may adversely affect the timing, character and amount of income the Fund realizes from its investments.

- **High Portfolio Turnover Risk** The Fund may engage in active and frequent trading of its portfolio securities. High portfolio turnover (more than 100%) may result in increased transaction costs to the Fund, including brokerage commissions, dealer mark-ups and other transaction costs on the sale of the securities and on reinvestment in other securities. The sale of Fund portfolio securities may result in the realization and/or distribution to shareholders of higher capital gains or losses as compared to a fund with less active trading policies. These effects of higher than normal portfolio turnover may adversely affect Fund performance.
- Leverage Risk Some transactions may give rise to a form of economic leverage. These transactions may include, among others, derivatives, and may expose the Fund to greater risk and increase its costs. The use of leverage may cause the Fund to liquidate portfolio positions when it may not be advantageous to do so to satisfy its obligations or to meet the applicable requirements of the Investment Company Act of 1940, as amended, and the rules thereunder. Increases and decreases in the value of the Fund's portfolio will be magnified when the Fund uses leverage.
- Market Risk and Selection Risk Market risk is the risk that one or more markets in which the Fund invests will go down in value, including the possibility that the markets will go down sharply and unpredictably. The value of a security or other asset may decline due to changes in general market conditions, economic trends or events that are not specifically related to the issuer of the security or other asset, or factors that affect a particular issuer or issuers, exchange, country, group of countries, region, market, industry, group of industries, sector or asset class. Local, regional or global events such as war, acts of terrorism, the spread of infectious illness or other public health issues like pandemics or epidemics, recessions, or other events could have a significant impact on the Fund and its investments. Selection risk is the risk that the securities selected by Fund management will underperform the markets, the relevant indices or the securities selected by other funds with similar investment objectives and investment strategies. The Fund seeks to pursue its investment objective by using proprietary models that incorporate quantitative analysis and is subject to "Model Risk" as described above. This means you may lose money.

An outbreak of an infectious coronavirus (COVID-19) that was first detected in December 2019 developed into a global pandemic that has resulted in numerous disruptions in the market and has had significant economic impact leaving general concern and uncertainty. Although vaccines have been developed and approved for use by various governments, the duration of the pandemic and its effects cannot be predicted with certainty. The impact of this

coronavirus, and other epidemics and pandemics that may arise in the future, could affect the economies of many nations, individual companies and the market in general ways that cannot necessarily be foreseen at the present time

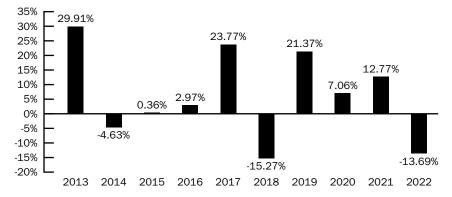
- *Mid Cap Securities Risk* The securities of mid cap companies generally trade in lower volumes and are generally subject to greater and less predictable price changes than the securities of larger capitalization companies.
- "New Issues" Risk "New issues" are IPOs of equity securities. Securities issued in IPOs have no trading history, and information about the companies may be available for very limited periods. In addition, the prices of securities sold in IPOs may be highly volatile or may decline shortly after the IPO.
- Preferred Securities Risk Preferred securities may pay fixed or adjustable rates of return. Preferred securities are subject to issuer-specific and market risks applicable generally to equity securities. In addition, a company's preferred securities generally pay dividends only after the company makes required payments to holders of its bonds and other debt. For this reason, the value of preferred securities will usually react more strongly than bonds and other debt to actual or perceived changes in the company's financial condition or prospects. Preferred securities of smaller companies may be more vulnerable to adverse developments than preferred securities of larger companies.

Performance Information

Effective June 12, 2017, the Fund changed its name, investment process and investment strategies. Performance for the periods prior to June 12, 2017 shown below is based on the investment process and investment strategies utilized by the Fund at that time under the name "BlackRock Global Opportunities Portfolio."

The information shows you how the Fund's performance has varied year by year and provides some indication of the risks of investing in the Fund. The table compares the Fund's performance to that of the MSCI EAFE Index. To the extent that dividends and distributions have been paid by the Fund, the performance information for the Fund in the chart and table assumes reinvestment of the dividends and distributions. As with all such investments, past performance (before and after taxes) is not an indication of future results. Sales charges are not reflected in the bar chart. If they were, returns would be less than those shown. However, the table includes all applicable fees and sales charges. If BlackRock and its affiliates had not waived or reimbursed certain Fund expenses during these periods, the Fund's returns would have been lower. Updated information on the Fund's performance, including its current net asset value, can be obtained by visiting http://www.blackrock.com or can be obtained by phone at (800) 882-0052.

Investor A Shares ANNUAL TOTAL RETURNS BlackRock Advantage International Fund As of 12/31



During the ten-year period shown in the bar chart, the highest return for a quarter was 18.26% (quarter ended December 31, 2022) and the lowest return for a quarter was -24.61% (quarter ended March 31, 2020). The year-to-date return as of June 30, 2023 was 13.10%.

For the	periods	ended	12/31/2	22
Average	Annua	Total	Returns	

Average Annual Total Returns	1 Year	5 Years	10 Years
BlackRock Advantage International Fund — Investor A Shares			
Return Before Taxes	(18.22)%	0.31%	4.87%
Return After Taxes on Distributions	(18.68)%	(0.49)%	4.35%
Return After Taxes on Distributions and Sale of Fund Shares	(10.22)%	0.28%	3.90%

For the periods ended 12/31/22 Average Annual Total Returns	1 Year	5 Years	10 Years
BlackRock Advantage International Fund — Investor C Shares Return Before Taxes	(15.09)%	0.65%	4.78%
BlackRock Advantage International Fund — Institutional Shares Return Before Taxes	(13.47)%	1.64%	5.71%
BlackRock Advantage International Fund — Class R Shares Return Before Taxes	(13.88)%	1.14%	5.12%
MSCI EAFE Index (Reflects no deduction for fees, expenses or taxes)	(14.45)%	1.54%	4.67%

After-tax returns are calculated using the historical highest individual federal marginal income tax rates and do not reflect the impact of state and local taxes. Actual after-tax returns depend on the investor's tax situation and may differ from those shown, and the after-tax returns shown are not relevant to investors who hold their shares through tax-deferred arrangements, such as 401(k) plans or individual retirement accounts. After-tax returns are shown for Investor A Shares only, and the after-tax returns for Investor C, Institutional and Class R Shares will vary.

Investment Manager

The Fund's investment manager is BlackRock Advisors, LLC (previously defined as "BlackRock").

Portfolio Managers

	Portfolio Manager	
Name	of the Fund Since	Title
Raffaele Savi	2017	Senior Managing Director of BlackRock, Inc.
Kevin Franklin	2017	Managing Director of BlackRock, Inc.
Richard Mathieson	2017	Managing Director of BlackRock, Inc.

Purchase and Sale of Fund Shares

You may purchase or redeem shares of the Fund each day the New York Stock Exchange is open. To purchase or sell shares you should contact your Financial Intermediary, or, if you hold your shares through the Fund, you should contact the Fund by phone at (800) 441-7762, by mail (c/o BlackRock Funds, P.O. Box 534429, Pittsburgh, Pennsylvania 15253-4429), or by the Internet at www.blackrock.com. The Fund's initial and subsequent investment minimums generally are as follows, although the Fund may reduce or waive the minimums in some cases:

	Investor A and Investor C Shares	Institutional Shares	Class R Shares
Minimum Initial Investment		Institutional Shares There is no minimum initial investment for: • Employer-sponsored retirement plans (not including SEP IRAs, SIMPLE IRAs or SARSEPs), state sponsored 529 college savings plans, collective trust funds, investment companies or other pooled investment vehicles, unaffiliated thrifts and unaffiliated banks and trust companies, each of which may purchase shares of the Fund through a Financial Intermediary that has entered into an agreement with the Fund's distributor to purchase such shares. • Clients of Financial Intermediaries that: (i) charge such clients a fee for advisory, investment consulting, or similar services or (ii) have entered into an agreement with the Fund's distributor to offer Institutional Shares through a noload program or investment platform. • Clients investing through a self-directed IRA brokerage account program sponsored by a retirement plan record-keeper, provided that such program offers only mutual fund options and that the program maintains an account with the Fund on an omnibus basis. \$2 million for individuals and "Institutional Investors," which include, but are not limited to, endowments, foundations, family offices, local, city, and state governmental institutions, corporations and insurance company separate accounts who may purchase shares of the Fund through a Financial Intermediary that has entered into an agreement with the Fund's distributor to purchase such shares. \$1,000 for: • Clients investing through Financial Intermediaries that offer such shares on a platform that charges a transaction based sales commission outside of the Fund. • Tax-qualified accounts for insurance agents that are registered representatives of an insurance company's broker-dealer that has entered into an agreement with the	\$100 for all accounts.
Minimum Additional Investment	\$50 for all accounts (with the exception of certain employer-sponsored retirement plans which may have a lower minimum).	Fund's distributor to offer Institutional Shares, and the family members of such persons. No subsequent minimum.	No subsequent minimum.


Tax Information


The Fund's dividends and distributions may be subject to U.S. federal income taxes and may be taxed as ordinary income or capital gains, unless you are a tax-exempt investor or are investing through a qualified tax-exempt plan described in section 401(a) of the Internal Revenue Code of 1986, as amended, in which case you may be subject to U.S. federal income tax when distributions are received from such tax-deferred arrangements.

Payments to Broker/Dealers and Other Financial Intermediaries

If you purchase shares of the Fund through a Financial Intermediary, the Fund and BlackRock Investments, LLC, the Fund's distributor, or its affiliates may pay the Financial Intermediary for the sale of Fund shares and related services. These payments may create a conflict of interest by influencing the Financial Intermediary and your individual financial professional to recommend the Fund over another investment.

Ask your individual financial professional or visit your Financial Intermediary's website for more information.





INVESTMENT COMPANY ACT FILE # 811-05742 SPRO-AIF-0923



