# Aquila Life Over 15 Years UK Gilt Index Fund S1 **ACCU GBP**

# **BLACKROCK®**

#### **APRIL 2024 FACTSHEET**

Unless otherwise stated, Performance, Portfolio Breakdowns and Net Asset information as at: 30-Apr-2024. All other data as at 15-May-2024. This document is marketing material. For Investors in the UK. Defined Contribution. THIS DOCUMENT IS FOR PROFESSIONAL INVESTORS ONLY AND SHOULD NOT BE SHARED WITH, DISTRIBUTED TO, OR RELIED UPON BY, RETAIL INVESTORS.

#### **FUND OVERVIEW**

The fund invests in UK government fixed income securities (gilts) that have a maturity period of 15 years or longer. The fund aims to achieve a return consistent with the FTSE Actuaries UK Conventional Gilts over 15 Years Index, which is widely regarded as the benchmark for UK pension fund investment in the longer dated end of the UK gilt market.

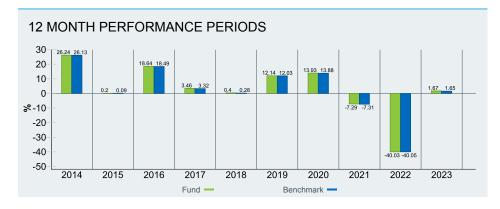
#### **KEY BENEFITS**

- Diversified portfolio of securities designed to match the risk attributes of the benchmark, (e.g. rating, maturity and duration)
- Fund fully replicates the index
- Seeks to minimise transaction costs by leveraging our breadth of platform resources and trading expertise

KEY RISKS: All financial investments involve an element of risk. Therefore, the value of your nvestment and the income from it will vary and your initial investment amount cannot be guaranteed. Credit risk, changes to interest rates and/or issuer defaults will have a significant impact on the performance of fixed income securities. Potential or actual credit rating downgrades may increase the level of risk. Investment risk is concentrated in specific sectors, countries, currencies or companies. This means the Fund is more sensitive to any localised economic, market, political or regulatory events.

#### 12 MONTH PERFORMANCE PERIODS

|           |        |         |        | 31/3/2022-<br>31/3/2023 |        | 2023<br>Calendar<br>Year |
|-----------|--------|---------|--------|-------------------------|--------|--------------------------|
| Fund      | 17.69% | -10.31% | -7.14% | -29.71%                 | -4.61% | 1.67%                    |
| Benchmark | 17.58% | -10.35% | -7.17% | -29.72%                 | -4.63% | 1.65%                    |



## CAPITAL AT RISK: The value of investments and the income from them can fall as well as rise and are not guaranteed. Investors may not get back the amount originally invested

| V = V |            | $\sim$ | $\Gamma$ |
|-------|------------|--------|----------|
| KEY   | $\Gamma A$ | C I    | 0        |

Umbrella BlackRock Life Limited Domicile United Kingdom Legal Structure **Domestic Commingled Fund Launch Date** 12-Nov-1998 **Share Class Launch Date** 23-Jun-1997 Unit Class Currency GBP Benchmark FTSE Actuaries UK Conventional Gilts over 15 Years Index Total Fund Size (M) 1,034.68 GBP **Number of Holdings** 28

ISIN GB00B00C1K26 SEDOL B00C1K2 **Bloomberg Ticker** ALLNGG7

\*currency equivalent

# TOP 10 HOLDINGS (%) UK CONV GILT 4.5 12/07/2042

UK CONV GILT 4.25 12/07/2040 5.43 UK CONV GILT 4.25 12/07/2055 5.41 UK CONV GILT 3.5 01/22/2045 5.22 UK CONV GILT 3.25 01/22/2044 5.05 UK CONV GILT 3.75 10/22/2053 5.03 UK CONV GILT 4.25 12/07/2046 4.92 UK CONV GILT 4.25 09/07/2039 4.81 UK CONV GILT 4 01/22/2060 4.71 4.50 UK CONV GILT 3.75 07/22/2052 Total of Portfolio 51.01

5.93

Holdings subject to change

## **CUMULATIVE & ANNUALISED PERFORMANCE**

|            | CUMULATIVE (%) |        |       |        |        | ANNUALISED (% p.a.) |         |                    |
|------------|----------------|--------|-------|--------|--------|---------------------|---------|--------------------|
|            | 1m             | 3m     | 6m    | YTD    | 1 Year | 3 Years             | 5 Years | Since<br>Inception |
| Unit Class | -5.66%         | -4.35% | 5.45% | -9.01% | -6.78% | -16.58%             | -8.65%  | 4.92%              |
| Benchmark  | -5.69%         | -4.36% | 5.43% | -9.04% | -6.83% | -16.61%             | -8.69%  | 4.84%              |

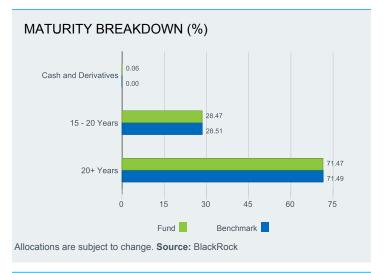
# **CUMULATIVE & ANNUALISED PERFORMANCE**

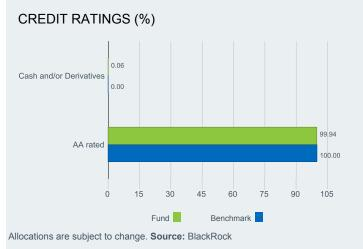
The figures shown relate to past performance. Past performance is not a reliable indicator of future results and should not be the sole factor of consideration when selecting a product or strategy. Share Class and Benchmark performance displayed in GBP, hedged fund benchmark performance is displayed in GBP. Performance is shown on a Net Asset Value (NAV) basis, with gross income reinvested where applicable. The return of your investment may increase or decrease as a result of currency fluctuations if your investment is made in a currency other than that used in the past performance calculation. Source: BlackRock

| SECTOR BREAKDOWN (  | %)               |           |        |  |  |  |  |
|---|------------------|-----------|--------|--|--|--|--|
|   | Fund             | Benchmark | Active |  |  |  |  |
| Government  | 99.94%           | 100.00%   | -0.06% |  |  |  |  |
| Cash and/or Derivatives                                   | 0.06%            | 0.00%     | 0.06%  |  |  |  |  |
| <sup>1</sup> Allocations are subject to change. <b>Sc</b> | ource: BlackRock |           |        |  |  |  |  |
|   |                  |           |        |  |  |  |  |
| PORTFOLIO CHARACTERISTICS                                 |                  |           |        |  |  |  |  |
| Yield to Worst (%)  |                  |           | 4.72   |  |  |  |  |

**Effective Duration (years)** 

**Modified Duration** 





In principle, all funds may participate in securities lending. BlackRock, acting as an agent, currently lends securities on behalf of certain funds with the objective of generating incremental returns for the funds while maintaining a low level of risk.

16.34

16.41

Should a particular Fund undertake securities lending, it will receive 62.5% of the income generated by this activity and the remaining 37.5% will be received by BlackRock as the securities lending agent. The fact that BlackRock receives a portion of the fee generated from the overall securities lending income does not increase the costs of running the Fund. Securities lending involves risk such as that of counterparty default. As an additional safeguard in the event of a counterparty default, BlackRock, Inc. provides the Fund with an indemnity to cover losses associated with borrower default — in the event of a default, if a shortfall exists between the proceeds of the sale of the collateral and the cost to repurchase loaned securities, BlackRock reimburses the Fund in full under the terms of the indemnity.





**BLACKROCK®** 

"FTSE®" is a trade mark jointly owned by the London Stock Exchange plc ("Exchange") and the Financial Times Limited (the "FT") and is used by the FTSE International Limited ("FTSE") under license. The FTSE All-World Developed Indices are calculated by or on behalf of FTSE International Limited ("FTSE"). Neither the Exchange, the FT nor FTSE sponsor, endorse or promote this product and are not in any way connected to it and do not accept any liability in relation to its issue, operation and trading. All copyright and database rights within the index values and constituent list vest in FTSE.

## IMPORTANT INFORMATION:

Regulatory Information: This document has been issued by BlackRock Advisors (UK) Limited ("BAL"). The Fund described in this document is available only to pension schemes registered under Part IV of the Finance Act 2004 via an insurance policy which would be issued either by BlackRock Life Limited ("BLL"), or by another insurer of such business. BAL is authorised and regulated by the Financial Conduct Authority ("FCA"). BLL is authorised by the Prudential Regulation Authority and regulated by the Financial Conduct Authority and the Prudential Regulation Authority. Their registered offices are at 12 Throgmorton Avenue, London, EC2N 2DL, England, Tel +44 (0)20 7743 3000. Registered in England and Wales numbers 00796793 and 02223202 respectively. BlackRock is a trading name of BAL and BLL. The information contained herein has been taken from trade and other sources which we deem reliable. We do not represent that such information is accurate or complete and it should not be relied upon as such. Any opinions expressed herein reflect our current judgement and may be subject to change. This document is intended for information purposes only and does not constitute investment advice or a solicitation of an offer to buy a policy or to invest it in the Fund described herein. Investment in the policy, or the Fund described in this document may not be suitable for all investors. It is recommended that you obtain independent advice prior to investing. Past performance is not a reliable guide to future performance. The value of investments and the income from them can fluctuate and are not guaranteed. Investors may not get back the amount invested. Rates of exchange may also cause the value of investments to go up or down. Fluctuation may be particularly marked in the case of a higher volatility fund and the value of an investment may fall suddenly and substantially. We remind you that the levels and bases of, and reliefs from, taxation can change. Any objective or target will be treated as a target only and should not be considered as an assurance or guarantee of performance of the Fund or any part of it. The Fund objectives and policies include a guide to the main investments to which the Fund is likely to be exposed. The Fund is not necessarily restricted to holding these investments only. Subject to the Fund's objectives, the Fund may hold any investment and utilise any investment techniques, including the use of external insurance funds, securities lending and derivatives, permitted under the FCA's Conduct of Business Sourcebook. © 2024 BlackRock, Inc. All Rights reserved. BLACKROCK, BLACKROCK SOLUTIONS, iSHARES, BUILD ON BLACKROCK, SO WHAT DO I DO WITH MY MONEY registered and unregistered trademarks of BlackRock, Inc. or its subsidiaries in the United States and elsewhere. All other trademarks are those of their respective owners.