Geopolitical risk BlackRock. dashboard

December 6, 2022

Geopolitical Risks – December update

A new geopolitical world order is coming into view. The Ukraine war and escalating U.S.-China competition have deepened fragmentation and the emergence of competing geopolitical blocs. Our BlackRock Geopolitical Risk Indicator hit a high amid increased market attention to U.S.-China relations, emerging market risks, political upheaval in the UK and the Ukraine war.

Geopolitical events typically have a short-lived impact on markets and economies, according to our <u>analysis</u> of 68 risk events since 1962. The current moment is different, in our view. Geopolitics have become dominant risks for markets, with direct and likely long-lasting impacts. See our <u>2023 Outlook</u>.

We see strategic competition between major powers intensifying in 2023 - and global economic and energy ties shifting along geopolitical lines. Many volatile situations are playing out, with war and peace in the balance.

Today's geopolitical environment sharply contrasts with periods of cooperation amid crises. Major powers are actively trying to undermine each other – weaponizing energy, technology and financial networks to achieve strategic gains. This presents challenges for global investors.

Key highlights this month include:

- We keep the risk of *Gulf tensions* at a medium level amid stalled progress on the Iranian nuclear deal and strained U.S.-Saudi relations.
- We maintain the *North Korea conflict* risk at a medium likelihood. North Korea's significant escalation of short- and long-range missile tests have increased tensions with the U.S. and allies in the region. We do not see an imminent threat of military conflict, but further provocations are likely.
- We also keep the likelihood of *U.S.-China strategic competition* at a medium level. China is likely to increase pressure on Taiwan through various means, but we do not see military action as likely in the near term.

Our dashboard features both data-driven market attention barometers and judgment-based assessments of our top risks. We show market attention to each risk, assess the likelihood of it occurring over a six-month horizon and analyze its potential market impact.

Our BlackRock Geopolitical Risk Indicators (BGRIs) track market attention to each risk using mentions in brokerage reports and financial news stories. They integrate natural language processing and machine learning techniques. This assessment helps determine when geopolitical risks start to appear on investors' radar screens – and when they start fading.

We also have developed a market movement measure that we believe gives us insights into how asset prices are responding to geopolitical risks. It integrates analysis from our Risk & Quantitative Analysis (RQA) team and its Market-Driven Scenarios (MDS) for each risk.

The gauge's score is based on how similar the market environment is to the MDS assumptions and how much the MDS-related asset prices have moved over the past month. See the "How it works" section. We also list the three assets that we see as the key variables of each MDS.

We believe tracking geopolitical risks' market impact is as much an art as a science. We continuously update our risk scenarios and refine our methodologies. Our scenarios are hypothetical and do not reflect all possible outcomes. Our market movement analyses are not recommendations to invest in any specific investment strategy or product.



Tom Donilon

Chairman — BlackRock Investment Institute



Catherine Kress

Advisor to the Chairman of the BlackRock Investment Institute



Stephanie Lee

Portfolio Manager – BlackRock Systematic Active Equities



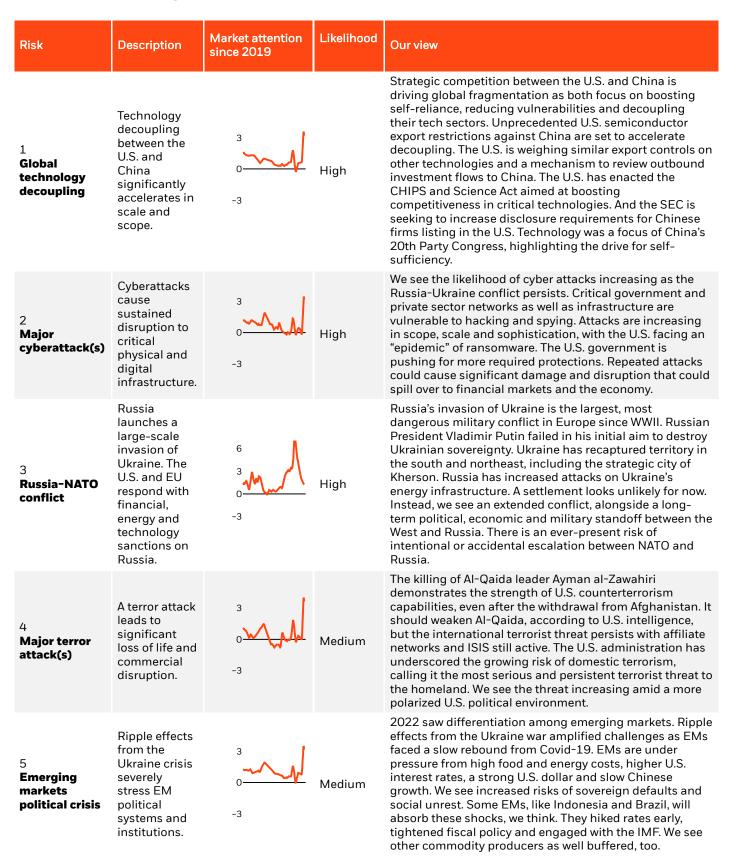
Jackson Spivey Advisor to the Chairman of the BlackRock Investment Institute

Contents

Risk summary2-3Framework4Scenario variables5How it works6

BlackRock **Investment** Institute

Top 10 risks by likelihood

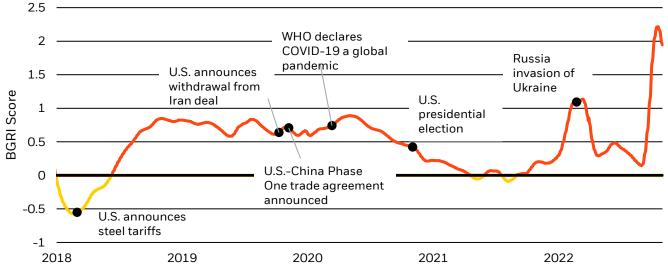


Risk	Description	Market attention since 2019	Likelihood	Our view
6 U.SChina strategic competition	China takes military action against Taiwan or asserts claims in the South China Sea by force.	3 0 -3	Medium	Taiwan is set to remain the key flashpoint in U.SChina relations. President Xi Jinping reaffirmed his intention to unify Taiwan with the mainland at the recent National Party Congress. The next U.S. Congress is likely to support closer Taiwan relations, further elevating tensions. We do not see military action in the near term but expect the risk to increase significantly over time. China can take a range of steps short of military action to pressure Taiwan. Indicators such as surging weapons production or military mobilization would signal greater likelihood of military action.
7 Gulf tensions	Iran nuclear talks collapse, and tensions escalate, raising the risk of a regional conflict.	3 0 -3	Medium	Negotiations toward a revived nuclear deal have hit a standstill. Without a deal, we see increasing risk of military action. Iran's military support for Russia is exacerbating tensions. Inside Iran, protests show no signs of easing. There has been a general de-escalation of tensions among Gulf oil producers, who have benefited from high energy prices. The Abraham Accords and diplomatic efforts by the U.S. administration are enhancing cooperation between Israel and Arab states. The Accords are likely to be supported by the new Israeli government. U.SSaudi relations are strained after the OPEC+ decision to cut oil production.
8 North Korea conflict	North Korea pushes ahead with its nuclear buildup and takes provocative actions such as missile launches.	3 0 -3	Medium	North Korea's nuclear program continues unabated. North Korea has rebuffed talks with the U.S. and escalated provocations. This includes increasingly threatening rhetoric, legislation updating its nuclear doctrine and record tests of short-range and intercontinental ballistic missile in 2022, with some increasingly close to South Korean territory. We do not see an imminent threat of regional conflict. Yet tensions will worsen in 2023. This could include additional long-range missile tests and a seventh nuclear test. We believe markets are underappreciating this risk.
9 Climate policy gridlock	Developed economies fail to increase public investment or take action to achieve net- zero emission targets.	3 0 -3	Medium	The Ukraine war has brought energy security to the fore. The world will need more non-Russian fossil fuels in the near term, and we believe the crisis will make the transition to a lower-carbon world more regionally diverse. The energy shock will likely boost decarbonization plans in Europe and make clean energy more competitive as the oil-importing continent seeks greater energy security. In the U.S., there is political polarization around energy and climate change. Recent legislation, including the Inflation Reduction Act, provides significant renewables incentives and investment opportunities.
10 European fragmentation	The energy crunch and inflationary pressures lead to a populist resurgence and economic volatility.	3 0 -3	Low	The Ukraine war triggered a strong impulse toward European unity, as governments came together to sanction Russia and support Ukraine. Italy's conservative government has so far avoided stoking tensions with the EU, and Brussels has shown openness to reform EU fiscal rules. We think European institutions and Hungary will likely resolve their longstanding dispute over the erosion of democratic institutions, and we see positive progress in UK-EU relations. We worry divisions may emerge as the economic costs of Ukraine war mount. Franco-German relations are at a low, and countries are grappling with how to approach China amid a more competitive geopolitical environment.

Sources: BlackRock Investment Institute, with data from Refinitiv. Data as of November 2022. Notes: The "risks" column lists the 10 key geopolitical risks that we track. The "description" column defines each risk. "Market attention" is a graphical snapshot of recent movement in the BlackRock Geopolitical Risk Indicator (BGRI) for each risk. The BGRI measures the degree of the market's attention to each risk, as reflected in brokerage reports and financial media. See the "how it works" section on p.7 for details. The table is sorted by the "Likelihood" column which represents our fundamental assessment, based on BlackRock's subject matter experts, of the probability that each risk will be realized - either low, medium or high - in the near term. The "our view" column represents BlackRock's most recent view on developments related to each risk. This is not intended to be a forecast of future events or a guarantee of future results. This information should not be relied upon by the reader as research or investment advice regarding any funds or security in particular. Individual portfolio managers for BlackRock may have opinions and/or make investment decisions that may, in certain respects, not be consistent with the information contained herein.

Geopolitical risk framework

BlackRock Geopolitical Risk Indicator



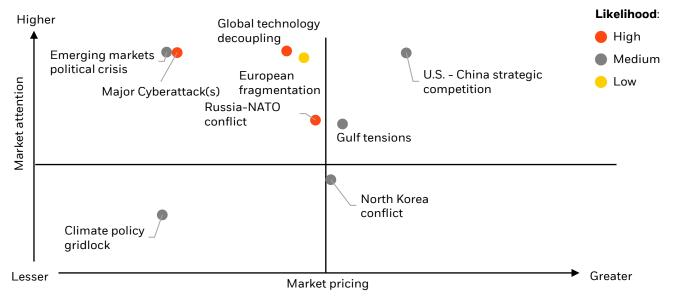
Forward-looking estimates may not come to pass. Source: BlackRock Investment Institute. November 2022. Notes: The BlackRock Geopolitical Risk Indicator (BGRI) tracks the relative frequency of brokerage reports (via Refinitiv) and financial news stories (Dow Jones News) associated with specific geopolitical risks. We adjust for whether the sentiment in the text of articles is positive or negative, and then assign a score. This score reflects the level of market attention to each risk versus a 5-year history. We use a shorter historical window for our COVID risk due to its limited age. We assign a heavier weight to brokerage reports than other media sources since we want to measure the market's attention to any particular risk, not the public's.

The global BlackRock Geopolitical Risk Indicator (BGRI) aims to capture overall market attention to geopolitical risks, as the line chart shows. The indicator is a simple average of our top-10 individual risks. The Indicator hit a high this fall amid increased market attention to *Global technology decoupling*, *Emerging markets political crisis*, *Major cyber attack(s)*, U.S.-China strategic competition and European fragmentation.

We keep our *Gulf tensions risk* at a medium likelihood rating (see the grey dot in the chart below) amid decreased prospects for a Iranian nuclear deal and strained U.S.-Saudi relations. We also maintain the *North Korea conflict* risk at a medium likelihood as North Korea's provocations increase. The market's attention to this risk is low, as the chart shows. We keep our *Russia-NATO conflict*, *Major cyber attacks* and *Global technology decoupling* risks at high levels (the red dots).

Risk map

BlackRock Geopolitical market attention, market movement and likelihood



Forward-looking estimates may not come to pass. Source: BlackRock Investment Institute. November 2022. Notes: The vertical axis depicts the market attention to each of our top-10 risks, as reflected in brokerage reports and financial media and measured by the BlackRock Geopolitical Risk Index (BGRI). The horizontal axis shows our estimate of the degree to which asset prices have moved in accordance with our risk scenarios (horizontal axis). See the "How it works" section on p.7 for details. The color of the dots indicates our fundamental assessment of the relative likelihood of the risk – low, medium or high, as per the legend. Some of the scenarios we envision do not have precedents – or only imperfect ones. The scenarios are for illustrative purposes only and do not reflect all possible outcomes as geopolitical risks are ever-evolving. The chart is meant for illustrative purposes only. This material represents an assessment of the market environment at a specific time and is not intended to be a forecast of future events or a guarantee of future results. This information should not be relied upon by the reader as research or investment advice regarding any funds, strategy or security in particular.

Key scenario variables

How to gauge the potential market impact of each of our top-10 risks? We have identified three key "scenario variables" for each – or assets that we believe would be most sensitive to a realization of that risk. The chart below shows the direction of our assumed price impact.

Geopolitical risk	Asset	Direction of assumed price impact
	Chinese yuan	▼
Global technology decoupling	U.S. investment grade	\checkmark
	Asia ex-Japan electrical	▼
	U.S. high yield utilities	\checkmark
Major cyberattack(s)	U.S. dollar	
	U.S. utilities sector	▼
	Russian equities	\checkmark
Russia-NATO conflict	Russian ruble	▼
	Brent crude oil	
	Germany 10-year government bond	
Major terror attack(s)	Japanese yen	
	Europe airlines sector	▼
	Latin America consumer staples sector	
Emerging markets political crisis	Emerging vs. developed equities	▼
	Brazil debt	▼
	Taiwanese dollar	▼
U.SChina strategic competition	Taiwanese equities	▼
	China high yield	▼
	Brent crude oil	A
Gulftensions	VIX volatility index	A
	U.S. high yield credit	▼
	Japanese yen	A
North Korea conflict	South Korean won	▼
	South Korean equities	▼
	U.S. building products sector	▼
Climate policy gridlock	U.S. construction materials sector	▼
	U.S. utilities sector	
	Italy 10-year government debt	V
European fragmentation	EMEA hotels and leisure	V
	Russian rouble	\checkmark

Source: BlackRock Investment Institute, with data from BlackRock's Aladdin Portfolio Risk Tools application, November 2022. Notes: The table depicts the three assets that we see as key variables for each of our top-10 geopolitical risks – as well as the direction of the assumed shocks for each in the event of the risk materializing. The up arrow indicates a rise in prices (corresponding to a decline in yields for bonds); the down arrow indicates a fall in prices. Our analysis is based on similar historical events and current market conditions such as volatility and cross-asset correlations. See the "implied stress testing framework" section of the 2018 paper Market-Driven Scenarios: An Approach for Plausible Scenario Construction for details. For illustrative purposes only. The scenarios are for illustrative purposes only and do not reflect all possible outcomes as geopolitical risks are ever-evolving. This material represents an assessment of the market environment at a specific time and is not intended to be a forecast of future events or a guarantee of future results. This information should not be relied upon by the reader as research or investment advice regarding any funds, strategy or security in particular.

How it works

The quantitative components of our geopolitical risk dashboard incorporate two different measures of risk: the first based on the market attention to risk events, the second on the market movement related to these events.

Market attention

The BlackRock Geopolitical Risk Indicator (BGRI) tracks the relative frequency of brokerage reports (via Refinitiv) and financial news stories (Dow Jones News) associated with specific geopolitical risks. We adjust for whether the sentiment in the text of articles is positive or negative, and then assign a score. This score reflects the level of market attention to each risk versus a five-year history. We use a shorter historical window for our COVID-19 risk due to its limited age. We assign a heavier weight to brokerage reports than other media sources since we want to measure the market's attention to any particular risk, not the public's.

Our updated methodology improves upon traditional "text mining" approaches that search articles for predetermined key words associated with each risk. Instead, we take a big data approach based on machine-learning. Huge advances in computing power now make it possible to use language models based on neural networks. These help us sift through vast data sets to estimate the relevance of every sentence in an article to the geopolitical risks we measure.

How does it work? First we augment a pre-trained language model with broad geopolitical content and articles representative of each individual risk we track. The fine-tuned language model then focuses on two tasks when trawling though millions of brokerage reports and financial news stories:

- classifying the relevance of each sentence to the individual geopolitical risk to generate an attention score
- · classifying the sentiment of each sentence to produce a sentiment score

The attention and sentiment scores are aggregated to produce a composite geopolitical risk score. A zero score represents the average BGRI level over its history. A score of one means the BGRI level is one standard deviation above its historical average, implying above-average market attention to the risk. We weigh recent readings more heavily in calculating the average. The level of the BGRIs changes slowly over time even if market attention remains constant. This is to reflect the concept that a consistently high level of market attention eventually becomes "normal."

Our language model helps provide more nuanced analysis of the relevance of a given article than traditional methods would allow. Example: Consider an analyst report with boilerplate language at the end listing a variety of different geopolitical risks. A simple keyword-based approach may suggest the article is more relevant than it really is; our new machine learning approach seeks to do a better job at adjusting for the context of the sentences – and determining their true relevance to the risk at hand.

Market movement

In the market movement measure, we use Market-Driven Scenarios (MDS) associated with each geopolitical risk event as a baseline for how market prices would respond to the realization of the risk event.

Our MDS framework forms the basis for our scenarios and estimates of their potential one-month impact on global assets. The first step is a precise definition of our scenarios – and well-defined catalysts (or escalation triggers) for their occurrence. We then use an econometric framework to translate the various scenario outcomes into plausible shocks to a global set of market indexes and risk factors.

The size of the shocks is calibrated by various techniques, including analysis of historical periods that resemble the risk scenario. Recent historical parallels are assigned greater weight. Some of the scenarios we envision do not have precedents – and many have only imperfect ones. This is why we integrate the views of BlackRock's experts in geopolitical risk, portfolio management, and Risk and Quantitative Analysis into our framework. See the 2018 paper Market Driven Scenarios: An Approach for Plausible Scenario Construction for details. MDS are for illustrative purposes only and do not reflect all possible outcomes as geopolitical risks are ever-evolving.

We then compile a market movement index for each risk.* This is composed of two parts:

- 1. Similarity: This measures how "similar" the current market environment is to our expectation of what it would look like in the event the particular MDS was realized. We focus on trailing one-month returns of the relevant MDS assets.
- 2. Magnitude: This measures the magnitude of the trailing one-month returns of the relevant MDS assets.

These two measures are combined to create an index that works as follows:

- A value of 1 would means that asset prices reacted in an identical way as our MDS indicated.
- A value of zero would indicate that the pattern of asset prices bears no resemblance at all to what the MDS for a particular risk would indicate.
- A value of -1 would indicate that asset prices are moving in the opposite direction to what the MDS would indicate. Markets are effectively betting against the risk.

*This material represents an assessment of the market environment at a specific time and is not intended to be a forecast of future events or a guarantee of future results. This information should not be relied upon by the reader as research or investment advice regarding any funds, strategy or security in particular. The scenarios are for illustrative purposes only and do not reflect all possible outcomes as geopolitical risks are ever-evolving.

BlackRock Investment Institute

The <u>BlackRock Investment Institute</u> (BII) leverages the firm's expertise and generates proprietary research to provide insights on the global economy, markets, geopolitics and long-term asset allocation – all to help our clients and portfolio managers navigate financial markets. BII offers strategic and tactical market views, publications and digital tools that are underpinned by proprietary research.

General disclosure: This material is intended for information purposes only, and does not constitute investment advice, a recommendation or an offer or solicitation to purchase or sell any securities to any person in any jurisdiction in which an offer, solicitation, purchase or sale would be unlawful under the securities laws of such jurisdiction. This material may contain estimates and forward-looking statements, which may include forecasts and do not represent a guarantee of future performance. This information is not intended to be complete or exhaustive and no representations or warranties, either express or implied, are made regarding the accuracy or completeness of the information contained herein. The opinions expressed are as of December 2022 and are subject to change without notice. Reliance upon information in this material is at the sole discretion of the reader. Investing involves risks.

In the U.S. and Canada, this material is intended for public distribution. In the European Economic Area (EEA): this is Issued by BlackRock (Netherlands) B.V. is authorised and regulated by the Netherlands Authority for the Financial Markets. Registered office Amstelplein 1, 1096 HA, Amsterdam, Tel: 020 – 549 5200, Tel: 31-20-549-5200. Trade Register No. 17068311 For your protection telephone calls are usually recorded. In the UK and Non-European Economic Area (EEA) countries: this is Issued by BlackRock Advisors (UK) Limited, which is authorised and regulated by the Financial Conduct Authority. Registered office: 12 Throgmorton Avenue, London, EC2N 2DL, Tel: +44 (0)20 7743 3000. Registered in England and Wales No. 00796793. For your protection, calls are usually recorded. Please refer to the Financial Conduct Authority website for a list of authorised activities conducted by BlackRock. In Italy, For information on investor rights and how to raise complaints please go to https://www.blackrock.com/corporate/compliance/investor-right available in Italian. In Switzerland, This document is marketing material. Until 31 December 2021, this document shall be exclusively made available to, and directed at, qualified investors as defined in the Swiss Collective Investment Schemes Act of 23 June 2006 ("CISA"), as amended. From 1 January 2022, this document shall be exclusively made available to, and directed at, qualified investors as defined in Article 10 (3) of the CISA of 23 June 2006, as amended, at the exclusion of qualified investors with an opting-out pursuant to Art. 5 (1) of the Swiss Federal Act on Financial Services ("FinSA"). For information on art. 8 / 9 Financial Services Act (FinSA) and on your client segmentation under art. 4 FinSA, please see the following website: www.blackrock.com/finsa For investors in Israel: BlackRock Investment Management (UK) Limited is not licensed under Israel's Regulation of Investment Advice. Investment Marketing and Portfolio Management Law, 5755-1995 (the "Advice Law"), nor does it carry insurance thereunder. In South Africa, please be advised that BlackRock Investment Management (UK) Limited is an authorized financial services provider with the South African Financial Services Board, FSP No. 43288. In the DIFC this material can be distributed in and from the Dubai International Financial Centre (DIFC) by BlackRock Advisors (UK) Limited – Dubai Branch which is regulated by the Dubai Financial Services Authority (DFSA). This material is only directed at 'Professional Clients' and no other person should rely upon the information contained within it. Blackrock Advisors (UK) Limited - Dubai Branch is a DIFC Foreign Recognised Company registered with the DIFC Registrar of Companies (DIFC Registered Number 546), with its office at Unit 06/07, Level 1, AI Fattan Currency House, DIFC, PO Box 506661, Dubai, UAE, and is regulated by the DFSA to engage in the regulated activities of 'Advising on Financial Products' and 'Arranging Deals in Investments' in or from the DIFC, both of which are limited to units in a collective investment fund (DFSA Reference Number F000738) In the Kingdom of Saudi Arabia, issued in the Kingdom of Saudi Arabia (KSA) by BlackRock Saudi Arabia (BSA), authorised and regulated by the Capital Market Authority (CMA), License No. 18-192-30. Registered under the laws of KSA. Registered office: 29th floor, Olaya Towers - Tower B, 3074 Prince Mohammed bin Abdulaziz St., Olaya District, Riyadh 12213 - 8022, KSA, Tel: +966 11 838 3600. The information contained within is intended strictly for Sophisticated Investors as defined in the CMA Implementing Regulations. Neither the CMA or any other authority or regulator located in KSA has approved this information. The information contained within, does not constitute and should not be construed as an offer of, invitation or proposal to make an offer for, recommendation to apply for or an opinion or guidance on a financial product, service and/or strategy. Any distribution, by whatever means, of the information within and related material to persons other than those referred to above is strictly prohibited. In the United Arab Emirates is only intended for natural Qualified Investor as defined by the Securities and Commodities Authority (SCA) Chairman Decision No. 3/R.M. of 2017 concerning Promoting and Introducing Regulations. Neither the DFSA or any other authority or regulator located in the GCC or MENA region has approved this information. In the State of Kuwait, those who meet the description of a Professional Client as defined under the Kuwait Capital Markets Law and its Executive Bylaws. In the Sultanate of Oman, to sophisticated institutions who have experience in investing in local and international securities, are financially solvent and have knowledge of the risks associated with investing in securities. In Qatar, for distribution with pre-selected institutional investors or high net worth investors. In the Kingdom of Bahrain, to Central Bank of Bahrain (CBB) Category 1 or Category 2 licensed investment firms, CBB licensed banks or those who would meet the description of an Expert Investor or Accredited Investors as defined in the CBB Rulebook. The information contained in this document, does not constitute and should not be construed as an offer of, invitation, inducement or proposal to make an offer for, recommendation to apply for or an opinion or guidance on a financial product, service and/or strategy. In Singapore, this is issued by BlackRock (Singapore) Limited (Co. registration no. 200010143N). This advertisement or publication has not been reviewed by the Monetary Authority of Singapore. In Hong Kong, this material is issued by BlackRock Asset Management North Asia Limited and has not been reviewed by the Securities and Futures Commission of Hong Kong, In South Korea, this material is for distribution to the Qualified Professional Investors (as defined in the Financial Investment Services and Capital Market Act and its subregulations). In Taiwan, independently operated by BlackRock Investment Management (Taiwan) Limited. Address: 28F., No. 100, Songren Rd., Xinyi Dist., Taipei City 110, Taiwan. Tel: (02)23261600. In Japan, this is issued by BlackRock Japan. Co., Ltd. (Financial Instruments Business Operator: The Kanto Regional Financial Bureau. License No375, Association Memberships: Japan Investment Advisers Association, the Investment Trusts Association, Japan, Japan Securities Dealers Association, Type II Financial Instruments Firms Association.) For Professional Investors only (Professional Investor is defined in Financial Instruments and Exchange Act). In Australia, issued by BlackRock Investment Management (Australia) Limited ABN 13 006 165 975 AFSL 230 523 (BIMAL). The material provides general information only and does not take into account your individual objectives, financial situation, needs or circumstances, In China, this material may not be distributed to individuals resident in the People's Republic of China ("PRC", for such purposes, excluding Hong Kong, Macau and Taiwan) or entities registered in the PRC unless such parties have received all the required PRC government approvals to participate in any investment or receive any investment advisory or investment management services. For Other APAC Countries, this material is issued for Institutional Investors only (or professional/sophisticated /qualified investors, as such term may apply in local jurisdictions). In Latin America, no securities regulator within Latin America has confirmed the accuracy of any information contained herein. The provision of investment management and investment advisory services is a regulated activity in Mexico thus is subject to strict rules. For more information on the Investment Advisory Services offered by BlackRock Mexico please refer to the Investment Services Guide available at www.blackrock.com/mx

©2022 BlackRock, Inc. All Rights Reserved. BLACKROCK is a trademark of BlackRock, Inc., or its subsidiaries in the United States and elsewhere. All other trademarks are those of their respective owners.

Not FDIC Insured • May Lose Value • No Bank Guarantee

BlackRock.