Weekly commentary Jan. 20, 2020

A cyclical rotation

- We favor a cautious tilt into cyclical assets, with expectations for a rebound in global trade and manufacturing activity.
- We see global growth stabilizing and gradually picking up over the next six to 12 months, thanks in part to easy financial conditions.
- This week's Davos forum will likely shine a light on <u>big structural</u> <u>themes</u> such as the intensifying focus on sustainability.

Markets have greeted the new year with optimism. The signing of a limited "Phase 1" deal between the U.S. and China reinforces our expectation for global trade tensions to take a pause in 2020. Generally positive economic data and an encouraging start to the latest quarterly earnings season also back our call for a potential bounce in risk assets. In equities, we are overweight emerging market (EM) and Japanese equities, and have upgraded the value style factor to neutral.



Mike Pyle

BlackRock.

Global Chief Investment Strategist – BlackRock Investment Institute



Kurt Reiman

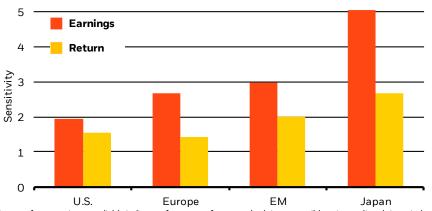
Senior strategist for North America – BlackRock Investment Institute



Ben Powell Chief Investment Strategist for APAC – BlackRock Investment Institute

Chart of the week

Earnings and return sensitivity to global industrial output, 2000-2019



Past performance is not a reliable indicator of current or future results. It is not possible to invest directly in an index. Sources: BlackRock Investment Institute, with data from Refinitiv, MSCI, the Netherlands Bureau for Economic Policy Analysis, and the National Bureau of Economic Research, January 2020. Notes: Each region's equity market is represented by the respective MSCI index. Sensitivity to global industrial production is calculated by comparing the changes in 12-month forward earnings estimates and equity market total return to the changes in global industrial production on a rolling three-month basis. We used the world industrial production data from the Netherlands Bureau for Economic Policy Analysis and forward earnings based on I/B/E/S estimates in this study, from the start of 2000 to October 2019 excluding recessions.

Cyclical assets have severely underperformed in recent years, including amid a global growth slowdown. We believe a rebound in global trade and capex should pave the way for stronger performance of cyclical assets over a six-to-12 month horizon, even as we see some long-term trends weighing on these assets, such as the structural downshift in China's growth. We studied the sensitivity of corporate earnings and equity returns to fluctuations in global manufacturing activity over the past two decades in different regions. See the chart above. The conclusion? Earnings estimates – as well as equity returns – in EM and Japan have historically been the most sensitive. This suggests these equity markets may have room for outperformance during a global growth pickup.

Visit <u>BlackRock Investment</u> <u>Institute</u> for insights on global economy, markets, geopolitics and portfolio construction.

BlackRock **Investment** Institute

Recent data support our expectation for a pickup in growth this year. World trade volumes appear to have stabilized after sharp declines since 2018. China has reported better-than-expected trade data – alongside rebounding industrial profits and improving manufacturing activity. Financial conditions have eased significantly in developed economies since early 2019, and look poised to filter through to support the real economy in the next six to 12 months. Our <u>BlackRock GPS</u>, which gauges where consensus gross domestic product (GDP) forecasts may stand in three months' time, indicates global growth should be accelerating slightly through the year. We see this environment as positive for cyclical EM assets.

Japanese equities may benefit from the same dynamics – as well as a pause in U.S.-China trade tensions – due to the export-oriented nature of the Japanese economy. A few other factors work in its favor. A weakened Japanese yen – currently at the lowest level against the dollar since mid-2019 – has historically tended to help lift Japanese stocks. We expect the Bank of Japan to stand pat on its ultra-loose monetary policy and the government to launch sizable fiscal stimulus this year, providing further support for the market. An ongoing improvement in corporate governance is another positive. Share buybacks have surged – up 40% in 2019 to a record high of 7 trillion yen (about \$64 billion), according to Morgan Stanley. This should help boost return on equity and share performance. Yet most foreign investors are still underweight the market.

We have also upgraded the value style factor to neutral on a tactical basis amid expectations for a modest cyclical upswing in this late-cycle period. We expect a firming in industrial and trade activity – as well as a steepening yield curve – to underpin the factor. The underperformance in recent years – with the drawdown in value now the third worst and the longest in almost 100 years based on the Fama-French data set – also supports our tactical call. Among other factors, we are moderately overweight quality, which includes many global firms that stand to benefit from easing trade tensions.

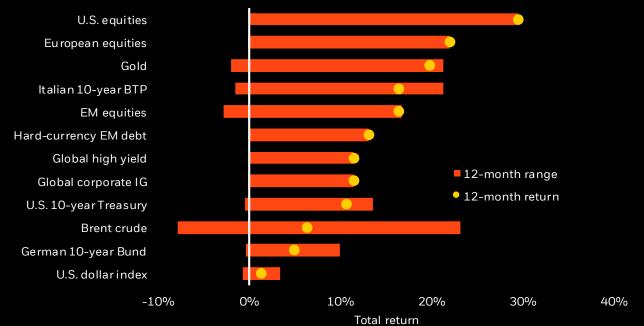
Bottom line: We favor a cautious tilt into cyclical assets, including Japanese and EM equities. In bonds, we prefer EM and high yield debt. The risks to our view include profit margin erosion and an unexpected slowdown. For now we expect revenue growth to boost corporate earnings even as profit margins decline, but higher costs – from wage increases or supply chain disruptions – may eat into profits.

Market backdrop

An escalation in Middle East tensions has spurred a cautious start to the year for risky assets. Abating trade tensions, signs of economic stabilization in China and still accommodative financial conditions have spurred a rebound. We are on the watch for more signs that global manufacturing may be bottoming out. We see the dovish pivot by major central banks as having run its course for now. We expect growth to stabilize and gradually pick up over the next six to 12 months as easier financial conditions start filtering through and sideways protectionist pressures give global trade activity some breathing room. See our macro data dashboard.

Assets in review

Selected asset performance in the past 12 months



Past performance is not a reliable indicator of current or future results. It is not possible to invest directly in an index. Sources: BlackRock Investment Institute, with data from Refinitiv Datastream, January 2020. Notes: The two ends of the bars show the lowest and highest returns over the last 12 months, and the dots represent returns c ompared to 12 months earlier. Emerging market (EM), high yield and global corporate investment grade (IG) returns are denominated in U.S. dollars and the rest in local currencies. Indexes or prices used are: spot Brent crude, MSCI USA Index, the ICE U.S. Dollar Index (DXY), MSCI Europe Index, Bank of America Merrill Lynch Global Boad Corporate Index, Bank of America Merrill Lynch Global High Yield Index, Datastream 10-year benchmark government bond (U.S., German and Italy), MSCI Emerging Markets Index, spot gold and J.P. Morgan EMBI index.

FOR PUBLIC DISTRIBUTION IN THE US., HONG KONG, SINGAPORE AND AUSTRALIA. FOR INSTITUTIONAL, PROFESSIONAL, QUALIFIED INVESTORS AND QUALIFIED CLIENTS IN OTHER PERMITTED COUNTRIES.

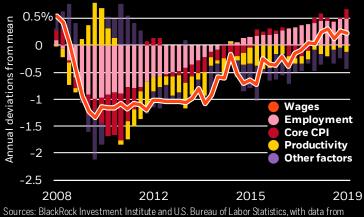
Macro insights

Signs of more tepid wage growth in Friday's U.S. labor market report do not change our outlook for firming wage inflation and some more pressure on profit margins. Why? Unusually strong employment demand for a late-cycle environment is likely to provide ongoing support to wage and consumption growth.

Markets are still under-pricing inflation risks, in our view. U.S. wage growth is sufficiently high to offset the rise in core consumer prices, boosting real wage increases. When translating recent U.S. core consumer price increases into the core personal consumption expenditures (PCE) index the Fed's target - US inflation is currently running close to the 2% target. A possible mild inflation overshoot is unlikely to affect the Fed's policy stance given its focus on <u>offsetting past undershoots</u> – and as long as inflation expectations stay contained.

Wages on the rise

U.S. wage drivers, 2008-2019



Sources: BlackRock Investment Institute and U.S. Bureau of Labor Statistics, with data from Refinitiv Datastream, January 2020. Notes: This chart shows the annual change in the Employee Cost Index and the annual change of various implied components relative to their respective means from 1996-2019. The decomposition is similar to that done by former Fed Chair Janet Yellen in a <u>September 2015 speech</u>

Investment themes

1 Growth edges up

- We see global economic growth edging higher as easier financial conditions start filtering through.
- The growth mix is shifting as the modest pickup is likely to be led by manufacturing, business spending and interest rate-sensitive sectors such as housing.
- We believe the U.S. and China have strong incentives to hit pause on their trade conflict across 2020, though there may be turbulence along the way. A limited "Phase 1" trade deal between the U.S. and China as well as a revised North American trade pact should allow global trading activity some breathing space.
- We see China's economy stabilizing but little appetite among its leadership for large-scale stimulus. Europe and emerging markets should see higher average growth rates as they recover from a weak 2019.
- Market implication: We maintain a moderate pro-risk stance and see potential for cyclical assets such as Japanese and EM assets to outperform tactically.

2 Policy pause

- We see economic fundamentals driving markets in 2020, and less scope for monetary easing and other policy surprises. The lagged effect of policy easing should start to filter through to economic activity.
- The Federal Reserve has reaffirmed that the bar for further policy easing is high with no policy action barring a significant growth slowdown or an unwanted tightening in financial conditions.
- The policy debate is set to zoom in on a potential shift from monetary to fiscal stimulus.
- Any fiscal support in 2020 is likely to come from outside the U.S.: notably Europe and Japan, as well as EM ex-China. We see the U.S. presidential election overshadowing the U.S. fiscal policy debate in 2020.
- The bottom line: We see little chance of meaningful fiscal stimulus, but believe even modest shifts toward fiscal easing may have outsized market impact.
- Market implication: Income streams are crucial in a slow-growth, low-rate world. We like EM and high yield debt.

3 Rethinking resilience

- The dovish pivot in 2019 pushed bond yields in some developed markets near levels we consider to be their lower bounds. This implies less room for yields to fall during risk asset selloffs.
- A weakening or breakdown of the negative correlation between stocks and bonds could also undermine the portfolio ballast role of government bonds.
- A focus on sustainability can also help make portfolios more resilient, in our view, by reducing exposure to environmental, social and governance (ESG) risks.
- The U.S. killing of a top Iranian military leader in the Middle East marked an escalation in the U.S.-Iran conflict. The
 U.S. and Iran have stepped back from direct military confrontation. Attacks on energy infrastructure in the region or
 disruption in shipping would generate greater market impact, in our view. Generally, we believe markets are
 underestimating cyber risks. See our geopolitical risk dashboard.
- **Market implication**: We prefer U.S. Treasuries to lower-yielding peers as portfolio ballast and like inflation-protected securities against inflation risks.

Weeks ahead

Jan. 21-24 Davos World Economic Forum



Japan December consumer price index; Japan, euro area, UK and U.S. composite Purchasing Managers' Index

Jan. 23 Japan trade data for December 2019

Global business and political leaders gather this week for the annual Davos meeting. Discussions will likely feature powerful structural trends that are testing limits – and intersecting with the near-term outlook. These include rising inequality and social unrest; deglobalization and fragmentation; an intensifying focus on sustainability (as reflected in <u>BlackRock CEO Larry</u> <u>Fink's annual letter</u>); and the limited toolkit that central banks have to fight the next downturn. Read our <u>Davos brief</u>.

Directional views

Tactical views on major global assets from a U.S. dollar perspective, December 2019

Asset	Underweight	Neutral	Overweight			
Equities	We remain modestly overweight on global equities. With central bank easing and expansion in valuation multiples largely behind us, we expect a growth uptick to take over as a key support. Valuations still look reasonable. An uptick in global manufacturing and trade activity favors a tactical tilt into more cyclical exposures, including EM and Japanese equities.					
Credit	We maintain a modest overweight in global credit. The income potential of EM debt — particularly local-currency — looks especially attractive. With the growth uptick picking up the baton in supporting risk assets, we also upgrade our view on global high yield after the asset class has cheapened. We see global investment grade debt as less attractive due to rich valuations.					
Government bonds	We are overall neutral on global rates. Major central banks are likely to keep policy mostly on hold in the near term, even as growth and inflation firm somewhat. This tilts risks toward a steepening of the yield curve. We prefer shorter maturities in U.S. Treasuries as well as exposures to inflation-linked debt amid rising U.S. wage pressures and potential for supply shocks that could firm inflation beyond expectations.					
Cash	We maintain our neutral position on o support our view on government bon We also see cash as a robust buffer a triggered by a negative supply shock	ds. This is in line wit gainst risks around	h our modest tilt to risk in portfolios. regime shifts, especially those			

Note: This material represents an assessment of the market environment at a specific time and is not intended to be a forecast or guarantee of future results. This information should not be relied upon as investment advice regarding any particular fund, strategy or security.

Granular views

Tactical views on selected assets vs. broad global asset classes by level of conviction, December 2019

	Asset	Underweight	Overweight	Previous Change in view
	United States		•	We have downgraded U.S. equities to neutral. Rising uncertainty around the 2020 election and a wide range of potential policy outcomes may weigh on sentiment and prevent a repeat of outperformance.
	Euro area	•	•	We have downgraded European equities to underweight after a stretch of outperformance – and see greater upside in cyclical exposures elsewhere. Markets look to have fully priced in the ECB's easing.
	Japan	•-	→	We have upgraded Japanese equities. We see this market among those set to benefit most from a global manufacturing recovery and a lull in U.S China trade tensions.
	Emerging markets		•	We have upgraded EM equities as beneficiaries from the global recovery. EM central banks outside of China are likely to stay on their easing paths, supporting growth and equity markets.
Equities	Asia ex-Japan	••		We have upgraded Asia ex-Japan equities to neutral amid prospects of a growth uptick. We see China's economy stabilizing but stimulus as capped. Disruptions in global trade pose downside risks.
	Momentum	+	•	We have downgraded momentum to underweight as valuations appear stretched. The factor has underperformed most other style factors in the second half of 2019.
	Value	•+		We have upgraded value due to its pro-cyclical nature and a steepening yield curve. We see an attractive entry point after value has substantially underperformed other factors in recent years.
	Minimum volatility		+•	We have downgraded min-vol to neutral. The factor has historically performed well late in the cycle, but the growth uptick causes us to pull back. Valuations still appear expensive versus other factors.
	Quality		••	We have upgraded quality. Valuations have modestly cheapened. The factor has been resilient in late-cycle periods and includes global firms that stand to benefit from improving trade activity.
Fixed Income	U.S. Treasuries	●┤		We have upgraded U.S. Treasuries, preferring the front end of the curve. This offers shelter from any curve steepening triggered by stronger growth and some insulation against risk asset selloffs.
	Treasury Inflation- Protected Securities			We like TIPS due to cheap valuations relative to current inflation levels – and potential for more price pressures due to wage pressures, an uptick in activity and longer-term deglobalization.
	German bunds	+	•	We have downgraded German government bonds. Prices already reflect the ECB's easy policy stance. And we see limited scope for monetary easing to take rates to even more negative levels.
	Euro area peripherals	+	•	We have downgraded euro area peripheral government bonds. We see yields and spreads as insufficient to compensate investors for underappreciated political risks in the region.
	Global investment grade	•	-•	We have downgraded global investment grade credit. Valuations appear rich, and we see low coupon rates making the sector's income relatively unattractive on a risk-adjusted basis.
	Global high yield		→	We have upgraded global high yield, supported by stable monetary policy and the prospect of a growth inflection. Spread widening, especially in lower-rated cohorts, has offered an entry point.
	Emerging market – hard currency			We still like hard-currency EM debt against a backdrop of dovish EM central banks, an improving growth outlook and a stable to somewhat weaker U.S. dollar. We prefer the high-yielders.
	Emerging market – local currency		• •	We have upgraded local-currency EM debt to a high-conviction overweight. Coupons look attractive, and EM currencies could appreciate as DM central banks stick to easy policies.
	Asia fixed income		→	We have upgraded Asia fixed income. Asian central banks have room to ease policy, and currency stability is a positive. Valuations have become richer, and we prefer up-in-quality exposures.

Note: Views are from a U.S. dollar perspective. This material represents an assessment of the market environment at a specific time and is not intended to be a forecast or guarantee of future results. This information should not be relied upon as investment advice regarding any particular fund, strategy or se curity.

FOR PUBLIC DISTRIBUTION IN THE US., HONG KONG, SINGAPORE AND AUSTRALIA. FOR INSTITUTIONAL, PROFESSIONAL, QUALIFIED INVESTORS AND QUALIFIED CLIENTS IN OTHER PERMITTED COUNTRIES.

BlackRock Investment Institute

The <u>BlackRock Investment Institute</u> (BII) leverages the firm's expertise and generates proprietary research to provide insights on the global economy, markets, geopolitics and long-term asset allocation – all to help our clients and portfolio managers navigate financial markets. BII offers strategic and tactical market views, publications and digital tools that are underpinned by proprietary research.

General Disclosure: This material is not intended to be relied upon as a forecast, research or investment advice, and is not a recommendation, offer or solicitation to buy or sell any securities or to adopt any investment strategy. The opinions expressed are as of Jan. 20, 2020 and may change. The information and opinions are derived from proprietary and non-proprietary sources deemed by BlackRock to be reliable, are not necessarily all-inclusive and are not guaranteed as to accuracy. As such, no warranty of accuracy or reliability is given and no responsibility arising in any other way for errors and omissions (including responsibility to any person by reason of negligence) is accepted by BlackRock, its officers, employees or agents. This material may contain 'forward looking' information that is not purely historical in nature. Such information may include, among other things, projections and forecasts. There is no guarantee that any forecasts made will come to pass. Reliance upon information in this material is at the sole discretion of the reader.

In the US. and Canada, this material is intended for public distribution. In the UK and outside the EEA: Issued by BlackRock Investment Management (UK) Limited, authorized and regulated by the Financial Conduct Authority. Registered office: 12 Throgmorton Avenue, London, EC2N 2DL Tel: + 44 (0)20 7743 3000. Registered in England and Wales No. 2020394. For your protection telephone calls are usually recorded. BlackRock is a trading name of BlackRock Investment Management (UK) Limited. Please refer to the Financial Conduct Authority website for a list of authorized activities conducted by BlackRock In the event where the United Kingdom leaves the European Union without entering into an arrangement with the European Union which permits firms in the United Kingdom to offer and provide financial services into the European Union ("No Deal Brexit Event"), the issuer of this material is: BlackRock Investment Management (UK) Limited for all outside of the European Economic Area; and BlackRock (Netherlands) BV. for in the European Economic Area, however, prior to a No Deal Brexit Event and where a No Deal Brexit Event does not occur, BlackRock Investment Management (UK) Limited will be the issuer. BlackRock (Netherlands) B.V: Amstelplein 1, 1096 HA, Amsterdam, Tel: 020 - 549 5200, Trade Register No. 17068311. For more information, please see the website: www.blackrock.com. For your protection, telephone calls are usually recorded. BlackRock is a trading name of BlackRock (Netherlands) B.V. For qualified investors in Switzerland, this material shall be exclusively made available to, and directed at, qualified investors as defined in the Swiss Collective Investment Schemes Act of 23 June 2006, as amended. For investors in Israel: BlackRock Investment Management (UK) Limited is not licensed under Israel's Regulation of Investment Advice, Investment Marketing and Portfolio Management Law, 5755-1995 (the "Advice Law"), nor does it carry insurance thereunder. In South Africa, please be advised that BlackRock Investment Management (UK) Limited is an authorized financial services provider with the South African Financial Services Board, FSP No. 43288. In the DIFC this material can be distributed in and from the Dubai International Financial Centre(DIFC) by BlackRock Advisors (UK) Limited – Dubai Branch which is regulated by the Dubai Financial Services Authority (DFSA). This material is only directed at 'Professional Clients' and no other person should rely upon the information contained within it. In the Kingdom of Saudi Arabia this information is only directed to Exempt Persons, Authorized Persons or Investment Institutions, as defined in the relevant implementing regulations issued by the Capital Markets Authority (CMA). In the United Arab Emirates this material is only intended for -natural Qualified Investor as defined by the Securities and Commodities Authority (SCA) Chairman Decision No. 3/R.M. of 2017 concerning Promoting and Introducing Regulations. Neither the DFSA or any other authority or regulator located in the GCC or MENA region has approved this information. In Singapore, this is issued by BlackRock (Singapore) Limited (Co. registration no. 200010143N). In Hong Kong, this material is issued by BlackRock Asset Management North Asia Limited and has not been reviewed by the Securities and Futures Commission of Hong Kong, In South Korea, this material is for distribution to the Qualified Professional Investors (as defined in the Financial Investment Services and Capital Market Act and its sub-regulations). In Taiwan, independently operated by BlackRock Investment Management (Taiwan) Limited. Address: 28F., No. 100, Songren Rd, Xinyi Dist, Taipei City 110, Taiwan. Tel: (02) 23261600. In Japan, this is issued by BlackRock Japan. Co., Ltd. (Financial Instruments Business Operator: The Kanto Regional Financial Bureau. License No375, Association Memberships: JapanInvestment Advisers Association, the Investment Trusts Association, Japan, Japan Securities Dealers Association, Type II Financial Instruments Firms Association.) For Professional Investors only (Professional Investor is defined in Financial Instruments and Exchange Act). In Australia, issued by BlackRock Investment Management (Australia) Limited ABN 13 006 165 975 AFSL 230 523 (BIMAL). The material provide s general information only and does not take into account your individual objectives, financial situation, needs or circumstances. In China, this material may not be distributed to individuals resident in the People's Republic of China ("PRC", for such purposes, excluding Hong Kong, Macau and Taiwan) or entities registered in the PRC unless such parties have received all the required PRC government approvals to participate in any investment or receive any investment advisory or investment management services. For Other APAC Countries, this material is issued for Institutional Investors only (or professional/sophisticated /qualified investors, as such term may apply in local jurisdictions) and does not constitute investment advice or an offer or solicitation to purchase or sell in any securities, BlackRock funds or any investment strategy nor shall any securities be offered or sold to any person in any jurisdiction in which an offer, solicitation, purchase or sale would be unlawful under the securities laws of such jurisdiction. In Latin America, for institutional investors and financial intermediaries only (not for public distribution). This material is for educational purposes only and does not constitute investment advice or an offer or solicitation to sell or a solicitation of an offer to buy any shares of any fund or security. If any funds are mentioned or inferred in this material, such funds may not have been registered with the securities regulators of any Latin American country and thus, may not be publicly offered in any such countries. The provision of investment management and investment advisory services is a equilated activity in Mexico thus is subject to strict rules. No securities regulator within Latin America has confirmed the accuracy of any information contained herein.

The information provided here is neither tax nor legal advice. Investors should speak to their tax professional for specificinformation regarding their tax situation. Investment involves risk including possible loss of principal. International investing involves risks, including risks related to foreign currency, limited liquidity, less government regulation, and the possibility of substantial volatility due to adverse political, economic or other developments. These risks are often heightened for investments in emerging/developing markets or smaller capital markets.

© 2020 BlackRock, Inc. All Rights Reserved. BlackRock is a registered trademark of BlackRock, Inc. or its subsidiaries in the United States and elsewhere. All other trademarks are those of their respective owners.

BlackRock.

Not FDIC Insured • May Lose Value • No Bank Guarantee